
FUND UPDATE YOUR INVESTMENT PERFORMANCE







CONTENTS



🔓 Market Outlook 🔓 Fund Performance 🔓 Contents 🔓 Individual Funds 🗳 Group Funds 🚮 < 🔪 🖂

INDIVIDUAL FUNDS

Click on the Fund Name for details

MARKET OUTLOOK	2	KOTAK GUARANTEED GROWTH FUND (ULIF-013-27/06/03-GRTGWTFND-107)	26
FUND PERFORMANCE OF ULIP FUNDS	7	KOTAK GUARANTEED BALANCED FUND (ULIF-010-27/06/03-GRTBALFND-107)	27
PRODUCT - FUND MATRIX	10	PENSION CLASSIC OPPORTUNITIES FUND (ULIF-042-07/01/10-PNCLAOPFND-107)	28
CLASSIC OPPORTUNITIES FUND (ULIF-033-16/12/09-CLAOPPFND-107)	12	KOTAK PENSION OPPORTUNITIES FUND (ULIF-032-17/07/09-PNOPPFND-107)	29
FRONTLINE EQUITY FUND (ULIF-034-17/12/09-FRLEQUFND-107)	13	PENSION FRONTLINE EQUITY FUND (ULIF-044-11/01/10-PNFRLEQFND-107)	30
DYNAMIC FLOOR FUND II (ULIF-035-17/12/09-DYFLRFND2-107)	14	PENSION GUARANTEE FUND (ULIF-038-21/12/09-PNGRTFND-107)	31
BALANCED FUND (ULIF-037-21/12/09-BALKFND-107)	15	KOTAK PENSION GROWTH FUND (ULIF-030-07/01/09-PNGWTFND-107)	32
KOTAK OPPORTUNITIES FUND (ULIF-029-02/10/08-0PPFND-107)	16	KOTAK PENSION FLOOR FUND (ULIF-031-13/07/09-PNFLRFND-107)	33
KOTAK AGGRESSIVE GROWTH FUND (ULIF-018-13/09/04-AGRGWTFND-107)	17	PENSION FLOOR FUND II (ULIF-043-08/01/10-PNFLRKFND2-107)	34
GUARANTEE FUND (ULIF-048-05/02/10-GRTFND-107)	18	KOTAK PENSION BALANCED FUND (ULIF-011-27/06/03-PNBALFND-107)	35
MONEY MARKET FUND (ULIF-041-05/01/10-MNMKKFND-107)	19	PENSION BALANCED FUND II (ULIF-046-24/01/10-PNBALFND2-107)	36
KOTAK DYNAMIC GROWTH FUND (ULIF-012-27/06/03-DYGWTFND-107)	20	KOTAK PENSION BOND FUND (ULIF-017-15/04/04-PNBNDFND-107)	37
DYNAMIC FLOOR FUND (ULIF-028-14/11/06-DYFLRFND-107)	21	KOTAK PENSION GILT FUND (ULIF-008-27/06/03-PNGLTFND-107)	38
KOTAK DYNAMIC BALANCED FUND (ULIF-009-27/06/03-DYBALFND-107)	22	KOTAK PENSION FLOATING RATE FUND (ULIF-022-07/12/04-PNFLTRFND-107)	39
KOTAK DYNAMIC BOND FUND (ULIF-015-15/04/04-DYBNDFND-107)	23	PENSION MONEY MARKET FUND II (ULIF-039-28/12/09-PNMNMKFND-107)	40
KOTAK DYNAMIC GILT FUND (ULIF-006-27/06/03-DYGLTFND-107)	24	KOTAK ADVANTAGE MULTIPLIER FUND II (ULIF-026-21/04/06-ADVMULFND2-107)	41
KOTAK DYNAMIC FLOATING RATE FUND (ULIF-020-07/12/04-DYFLTRFND-107)	25	DISCONTINUED POLICY FUND (ULIF-050-23/03/11-DISPOLFND-107)	42

GROUP FUNDS

Click on the Fund Name for details

KOTAK GROUP DYNAMIC FLOOR FUND (ULGF-015-07/01/10-DYFLRFND-107)	44	KOTAK GROUP SECURE CAPITAL FUND (ULGF-016-12/04/11-SECCAPFND-107)	50
KOTAK GROUP BALANCED FUND (ULGF-003-27/06/03-BALFND-107)	45	KOTAK GROUP SHORT TERM BOND FUND (ULGF-018-18/12/13-SHTRMBND-107)	51
KOTAK GROUP BOND FUND (ULGF-004-15/04/04-BNDFND-107)	46	KOTAK GROUP PRUDENT FUND (ULGF-019-04/07/17-KGPFFND-107)	52
KOTAK GROUP GILT FUND (ULGF-002-27/06/03-GLTFND-107)	47	ANNEXURE	53
KOTAK GROUP FLOATING RATE FUND (ULGF-005-07/12/04-FLTRFND-107)	48	DISCLAIMER	57
KOTAK GROUP MONEY MARKET FUND (ULGF-001-27/06/03-MNMKFND-107)	49		



🖞 Market Outlook 🔓 Fund Performance 🗳 Contents 🗳 Individual Funds 🗳 Group Funds 🚮 🔍 🔪 🖂

Month Gone By - Markets

Month Gone By – Markets (period ended April 29, 2022)

Markets declined 2.1% with continued concern over the ongoing Russia-Ukraine conflict and rising Covid cases globally. Consumer staples and Energy sector have been the frontrunner sectors while IT and Financials have been the laggards. The INR has been quite volatile tracking crude prices as it averaged around 76.17 with a monthly best and worst of 75.33 and 76.70 respectively. Yields continued on an upward trajectory with the 10y benchmark trading in a range of 6.90%-7.22% and eventually ending the month 30bps higher m-o-m at 7.14%. The 10y benchmark averaged 7.08% over the month of April.

While, Bank of England has already raised their interest rates successively in the last three meetings to attain 0.75%, FOMC raised the target range for the federal funds rate by 25 basis points (bps) in the last meeting. However, Fed chair in a recent IMF Spring Meeting debate suggested that it will be more appropriate to move more quickly and a 50bps hike in interest rate will be on the table in the upcoming May meeting. More details on the balance sheet normalization are also awaited. On the other hand, European Central Bank (ECB) stuck to the plan announced in the previous meeting of ending net asset purchases in the third quarter. ECB President re-iterated this stance during the IMF Spring meeting debate and mentioned that exact end date of Asset Purchase Programme (APP) and potential rate hike will be decided based on the data in the June meeting. IMF revised the global GDP growth downwards to 3.6% in 2022 and 2023 which is 0.8% and 0.2% points lower than projected in January due to the impact of Ukraine-Russia war.

On the domestic front, RBI at its policy meeting signaled a shift away from ultra-loose monetary policy stance as inflation pressures surface at home too and is no longer confined to developed economies. The RBI introduced the SDF (Standing Deposit Facility) window, an overnight window for banks to park funds with RBI without collateral, at 3.75%, effectively narrowing the policy corridor. RBI also lowered the FY23 GDP forecast to 7.2% from 7.8% estimated earlier and revised CPI expectations upwards to 5.7% in FY23 vs. 4.5% estimated earlier. The minutes released also highlighted that inflation concern was the key discussion point in the meeting. Annual macro data for FY22 was strong with 34% y-o-y growth in tax revenue collections and 43% y-o-y growth in merchandise exports.

Brent crude remain volatile, but moderated from an average USD 113/bbl in March to USD 106/bbl in April due to the geo-political tensions and associated sanctions. Geopolitical risks remain the most significant variable driving crude prices at this point. Gold prices ended slightly lower at USD 1,938/oz in April from USD 1,954/oz in March.

	1 Month	1 Year	5 Year (CAGR)
Nifty	-2.1%	16.9%	12.9%
NSE Midcap 50	-0.2%	21.5%	11.9%
Crisil Composite Bond Index	-1.0%	2.6%	7.1%
Gold(USD/oz)	-2.1%	7.2%	8.4%
Brent Crude(USD/bbl)	1.3%	62.6%	16.1%

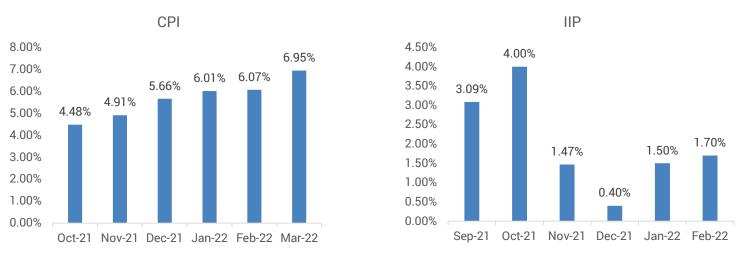
Source: Bloomberg

MARKET OUTLOOK



🖺 Market Outlook 🔓 Fund Performance 🔓 Contents 🗳 Individual Funds 🗳 Group Funds 🚮 🔇 🔪 🖂

Economy



Source: Bloomberg

IIP: February IIP growth picked up marginally by 1.7% (January: 1.5%), declining sequentially by 4.7%. Compared to pre-pandemic levels in February 2020, IIP was lower by 1.6%. On a sectoral basis, mining activity and electricity production grew by 4.5% each (January: 2.8% and 0.9%, respectively) and manufacturing by 0.8% (1.3%). As per the use-based classification, infrastructure/construction goods grew 9.4% while consumer non-durable goods and durable goods production contracted by 5.5% and 8.2%.

CPI: Headline inflation in March surged to 6.95% (February: 6.07%) with a 1% mom increase. Food inflation at 7.7% (February: 5.9%) contributed the bulk of inflation increase led by mom surge in oils and fats (5.3%), meat and fish (5%), fruits (2.5%) and cereals (0.8%). Urban inflation rose 30 bps to 6.1% (February: 5.8%) while rural inflation rose sharply to 7.7% (February: 6.4%). Core inflation (CPI excluding food, fuel, pan and tobacco) rose sharply by 60 bps to 6.6% while also increasing 0.6% mom (January: 0.5%). The mom increase was led by clothing and footwear along with personal care category reflecting the pass-through of rising input costs and gold prices. Rural core inflation rose sharply to 7.7% (February: 7%) and continued to remain higher than urban core inflation at 5.7% (February: 5.7%).

Trade Deficit: India's merchandise exports reached a monthly historic high level of USD 40.4bn in March 2022, reaching USD 417.8bn for the whole year. Buoyant external demand for petroleum products, engineering goods and chemicals bolstered export growth. Merchandise imports at USD 59.1bn in March 2022 remained above USD 50bn for the seventh consecutive month and registered a growth of more than 20%. Import growth was broad-based and driven by higher demand for petroleum products, coal and electronic goods. Oil imports nearly doubled in March compared to a year ago. Overall, India's trade deficit widened to USD 18.7bn in March 2022 from USD 13.1bn in March 2021; however, it moderated on a sequential basis. On an annual basis, the merchandise trade deficit recorded an all-time high of US\$192.4 bn during FY2022 as against US\$102.6 bn a year ago.

MARKET OUTLOOK



Survey Contents Sundividual Funds Survey Group Funds

RBI Policy Meeting: While maintaining repo rate and accommodative stance, the MPC guided towards withdrawal of the accommodative stance, shifting the guidance decisively towards being hawkish in contrast to a very dovish February policy. The MPC introduced the Standing Deposit Facility (SDF) and set it as the floor for the LAF corridor at 3.75%. The policy corridor now has been restored to pre-pandemic width of 50 bps. The MPC noted global risks emanating from (1) increasing geopolitical tensions, (2) hardening of commodity prices, (3) persistent supply-chain disruptions, (4) disruptions in trade and capital flows, (5) divergent monetary policy responses, and (6) volatility in global financial markets. The MPC revised up its headline inflation forecasts from its benign forecasts in the February meeting. FY2023 headline CPI inflation has been revised up sharply to 5.7% (earlier. 4.5%), while FY2023 real GDP growth was revised down to 7.2% (earlier. 7.8%).

FLOWS

CY Ending	Net FII Flows (\$ Billion)	Net FII Debt (\$ Billion)	Net DII Flows (\$ Billion)
CY 16	3.2	(6.4)	5.4
CY 17	7.8	23.0	14.1
CY 18	(4.4)	(6.9)	15.9
CY 19	14.4	3.7	6.0
CY 20	23.0	(14.1)	(4.8)
CY21	3.8	3.1	12.7
CY22YTD	(17.3)	(1.8)	17.4

Source: Bloomberg

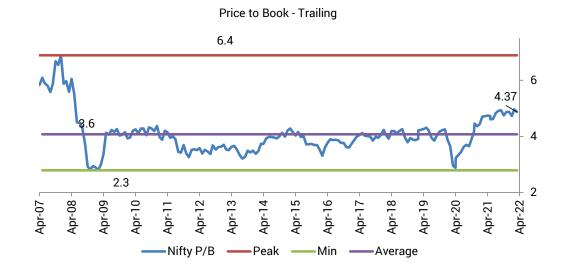
Deal flow was slow in April with 15 deals worth ~USD 816mn executed. Key deals included SBI Cards and Payments (~USD 329mn) and Gland Pharma Ltd (~USD 225mn).

FIIs continued being net sellers in the month of April 2022 and were net sellers to the tune of –USD 3.8bn even as DII buying continued +USD 4.0bn. MFs had put in +USD 2.8bn till 27th April 2022.



🔓 Market Outlook 🔓 Fund Performance 🔓 Contents 🔓 Individual Funds 🔓 Group Funds 🚮 🔇 🔪 🖂

Equity Market Outlook



Source: NSE

- Geo Politics: Escalating Russia-Ukraine conflict is distrupting the global supply chain and has led to significant increase in crude oil and other commodity prices. Higher energy and commodity prices can not only lead to cut in earnings expectations of corporates due to lower margins but can also have a serious effect on consumer spending.
- Commodity inflation: Prices of major commodities have risen significantly over last couple of quarters. Higher commodity prices are likely to impact import dependent countries like India, the impact of which has already started showing in margins of manufacturing companies. Margin pressure should be temporary and companies would be able to pass on the cost prices to their consumers with some lag.
- Quarterly earnings: Management commentary would be key to watch in current earning season. Companies which have reported results so far have shown mixed bag performance. Some companies have shown higher revenue on the back of higher commodity prices. While others are reporting lower margins on the back of inflation.
- Power shortage: India is facing its worst electricity shortage as high tempreature forces early closure of school and send people indoors. Coal prices on the other hand have risen significantly leading to higher energy cost for manufacturing companies.
- **GST collection:** GST collections touched an all-time high of over ₹1.68 lakh crore in April on the back of improving economic activities. This comes after the second highest collection of ₹1.42 lakh crore that was reported in the month of March 2022.
- Rupee: Surge in energy and commodity prices leads to cheers for some and negative for other ecomonies. India is at a disadvantaged position due to being a net importer of these commodities. Higher possibility of widening of current account deficit and depreciation of the rupee.
- Covid: Cases/Vaccinations: Covid cases have begun to increase from last few days. However, COVID related restrictions have continued to be relaxed and economic activities are reverting back to normal. Vaccination continues at good pace with more than 2/3rd of Indian population partially vaccinated and more than half of the total population is fully vaccinated. DCGI has granted emergency use COVID-19 vaccines for children under the age of 12.



🖺 Market Outlook 🔓 Fund Performance 🔓 Contents 🗳 Individual Funds 🗳 Group Funds 🚮 🔇 🔪 🖂

Debt Market Outlook



Source: Bloomberg

Yields have been on an upward trajectory through the month, up 30bps from 6.84% as of Mar-end to 7.14% as of Apr-end. An intra-month high of 7.22% registered in the middle of the month left market participants anticipating the extent to which yields could possibily rise. To their respite, yields cooled off slightly from there on and settled around 7.15%. The 10y avearged 7.08% over the month of April compared to 6.82% over the month of March.

The slight pullback in yields from the highs witnessed in the middle of the month by no way reassures that we have seen the maximum extent of weakness. A multitide of factors continue to linger on the minds' of market participants such as overwhelming G-Sec supply, RBI pivot from accomodation/ultra-loose monetary policy to withdrawal of accommodation/tightening due to inflation pressures, accelerated tightening by global Central Banks due to inflation pressures, continuing war in Ukraine, and crude prices entrenched over USD 100/bbl.

Market clearly expects the RBI to withdraw accommodation and act on rates in upcoming monetary policies. This should keep up the pressure on yields and any pullaback is likely to be shortlived. As such, we expect short duration and high accrual parts of the yield curve to perform better than the rest of the curve. The next cues for market will be largely drawn from the inflation readings in May and FOMC meeting also in May.

FUND PERFORMANCE OF ULIP FUNDS



🔓 Market Outlook 🦉 Fund Performance 🦉 Contents 🔮 Individual Funds 🗳 Group Funds 🚮 🔇 🔪 🖂

Funds available with insurance plans launched on & post Sept. 1, 2010.

Returns As On 29th April 2022	Classic Opportunities Fund (AUM: ₹ 9,16,513.31 Lakhs)	Frontline Equity Fund (AUM: ₹ 1,38,975.46 Lakhs)	Dynamic Floor Fund II (AUM: ` 34,111.37 Lakhs)	Balanced Fund (AUM: ₹ 27,951.48 Lakhs)	Guarantee Fund (AUM: ₹522.56 Lakhs)	Kotak Dynamic Bond Fund (AUM: ₹ 1,66,902.20 Lakhs)	Kotak Dynamic Gilt Fund (AUM: ₹ 20,656.42 Lakhs)	Kotak Dynamic Floating Rate Fund (AUM: ₹ 2,302.03 Lakhs)	Money Market Fund (AUM: ₹ 63,237.49 Lakhs)	Discontinued Policy Fund (AUM: ₹ 63,642.46 Lakhs)
1 month	-2.2	-2.2	-1.0	-1.4	-1.0	-0.6	-0.6	0.0	0.3	0.3
3 months	-2.9	-3.4	-0.8	-2.0	-0.7	-0.2	-0.2	0.5	0.8	0.5
6 months	-3.9	-3.8	-0.9	-2.3	-1.3	-0.5	-0.4	0.9	1.6	1.0
1 year	16.6	18.3	5.2	11.0	10.3	1.4	1.1	2.5	3.0	2.9
2 years	32.2	35.1	7.3	19.8	15.3	4.2	3.3	3.2	3.5	3.4
3 years	15.0	16.2	3.0	11.5	7.9	7.5	7.0	4.8	4.3	4.1
4 years	11.7	13.0	3.9	10.1	7.8	7.9	7.8	5.4	5.0	4.6
5 years	11.8	13.1	4.5	9.9	8.1	6.9	6.8	5.2	5.2	4.9
6 years	14.0	14.7	6.1	10.9	8.7	7.3	7.3	5.5	5.5	5.1
7 years	12.0	12.8	5.5	10.0	7.6	7.4	7.4	5.8	5.9	5.5
10 years	14.8	14.8	6.8	11.6	8.3	8.2	8.2	7.0	6.8	6.5
Inception	12.7	12.2	6.1	10.2	7.9	8.2	7.4	6.9	6.7	6.6

Funds available with insurance plans launched Prior to Sept. 1, 2010.

Returns As On 29th April 2022	Kotak Opportunities Fund (AUM: ₹ 97,822.95 Lakhs)	Kotak Aggressive Growth Fund (AUM:₹28,218.86 Lakhs)	Kotak Dynamic Growth Fund (AUM: ₹ 6,421.90 Lakhs)	Dynamic Floor Fund (AUM: ₹ 64,044.24 Lakhs)	Kotak Dynamic Balanced Fund (AUM: ₹ 1,872.66 Lakhs)
1 month	-2.4	-2.0	-2.0	-1.0	-1.1
3 months	-3.2	-3.0	-2.5	-0.9	-1.7
6 months	-4.4	-4.0	-2.5	-1.3	-2.2
1 year	15.9	16.0	15.2	4.1	9.2
2 years	31.5	31.6	26.3	6.3	15.4
3 years	14.3	14.0	13.4	2.7	9.0
4 years	10.9	11.4	11.3	3.7	8.3
5 years	11.0	11.8	11.2	4.2	8.4
6 years	13.3	13.5	12.5	5.7	9.7
7 years	11.3	11.6	11.1	5.3	9.0
10 years	14.1	13.9	13.0	6.4	10.9
Inception	16.0	15.3	14.0	7.8	12.2

Returns As On 29th April 2022	Kotak Guaranteed Growth Fund (AUM: ₹ 36,159.45 Lakhs)	Kotak Guaranteed Balanced Fund (AUM: ₹ 3,157.16 Lakhs)	Pension Classic Opportunities Fund (AUM: ₹ 2,064.87 Lakhs)	Kotak Pension Opportunities Fund (AUM: ₹129.96 Lakhs)	Pension Frontline Equity Fund (AUM: ₹ 635.37 Lakhs)	Pension Guarantee Fund (AUM: ₹2,011.78 Lakhs)
1 month	-0.9	-0.9	-1.1	-1.6	-1.3	-1.0
3 months	-0.6	-0.4	-1.5	-3.0	-1.4	-0.9
6 months	-0.6	-0.3	-2.6	-3.8	-1.9	-1.7
1 year	5.1	4.7	12.5	12.3	14.7	9.8
2 years	6.3	6.3	25.9	25.0	28.8	15.8
3 years	0.2	1.8	11.5	11.7	13.0	8.3
4 years	1.5	3.0	9.1	9.0	10.8	8.1
5 years	2.9	3.9	9.7	9.5	11.3	8.3
6 years	5.1	5.8	12.3	11.9	13.2	9.0
7 years	5.0	5.7	10.5	10.1	11.5	7.8
10 years	7.4	7.7	13.8	13.2	13.9	8.5
Inception	10.7	10.2	12.1	11.4	12.1	7.5

FUND PERFORMANCE OF ULIP FUNDS



🔓 Market Outlook 🔓 Fund Performance 🔓 Contents 🔓 Individual Funds 🔓 Group Funds 🚮 < 🔪 🖂

Funds available with insurance plans launched Prior to Sept. 1, 2010.

Returns As On 29th April 2022	Kotak Pension Growth Fund (AUM: ₹ 242.86 Lakhs)	Kotak Pension Floor Fund (AUM: ₹ 221.25 Lakhs)	Pension Floor Fund II (AUM: ₹862.72 Lakhs)	Kotak Pension Balanced Fund (AUM: ₹ 4,263.32 Lakhs)	Pension Balanced Fund II (AUM: ₹ 63.27 Lakhs)	Kotak Pension Bond Fund (AUM: ₹ 714.23 Lakhs)	Kotak Pension Gilt Fund (AUM: ₹ 179.67 Lakhs)	Kotak Pension Floating Rate Fund (AUM: ₹ 68.55 Lakhs)	Pension Money Market Fund II (AUM: ₹ 233.95 Lakhs)
1 month	-0.7	-1.0	-0.7	-0.7	-1.2	-0.9	-0.8	0.0	0.2
3 months	0.0	0.9	0.4	-0.2	0.0	-0.1	0.1	0.5	0.7
6 months	0.4	1.6	0.9	-0.3	0.2	0.4	0.5	1.0	1.4
1 year	3.9	6.6	5.4	3.4	7.9	3.0	2.8	2.5	2.6
2 years	4.4	6.2	6.5	5.2	15.7	4.8	3.8	3.1	2.9
3 years	-1.0	2.8	2.6	1.1	9.1	7.9	7.0	4.9	3.8
4 years	0.8	3.7	3.6	2.4	8.3	8.2	7.9	5.4	4.6
5 years	2.3	4.2	4.3	3.4	8.4	7.1	6.9	5.2	4.9
6 years	4.5	5.8	5.9	5.3	9.8	7.5	7.4	5.5	5.3
7 years	4.5	5.3	5.4	5.3	9.0	7.6	7.5	5.8	5.7
10 years	7.1	6.5	6.7	7.4	10.9	8.3	8.3	7.1	6.6
Inception	8.1	5.8	6.1	10.1	9.5	8.3	7.5	6.9	6.6

FUND PERFORMANCE OF ULIP FUNDS



🖺 Market Outlook 🔓 Fund Performance 🔓 Contents 🔓 Individual Funds 🔓 Group Funds 🚮 🔇 🔪 🖂

KOTAK GROUP PLANS

Returns As On 29th April 2022	Kotak Group Dynamic Floor Fund (AUM: ₹ 424.57 Lakhs)	Kotak Group Balanced Fund (AUM: ₹ 1,82,836.41 Lakhs)	Kotak Group Bond Fund (AUM: ₹ 2,31,195.39 Lakhs)	Kotak Group Gilt Fund (AUM: ₹14,068.79 Lakhs)	Kotak Group Floating Rate Fund (AUM: ₹ 9,838.64 Lakhs)	Kotak Group Money Market Fund (AUM:₹305.35 Lakhs)	Kotak Group Secure Capital Fund (AUM: ₹ 74,333.13 Lakhs)	Kotak Group Prudent Fund (AUM: ₹ 25,292.49 Lakhs)
1 month	-0.6	-1.5	-0.6	-0.5	0.1	0.2	-0.6	-0.8
3 months	-0.1	-1.9	0.0	0.0	0.6	0.6	-0.1	-0.7
6 months	0.3	-2.1	-0.2	-0.2	1.2	0.4	-0.4	-1.0
1 year	3.2	11.8	1.9	1.5	3.1	0.7	1.6	4.3
2 years	4.4	20.8	4.7	3.6	3.7	6.5	4.5	8.7
3 years	2.6	12.8	8.0	7.2	5.2	8.8	7.7	8.9
4 years	3.8	11.2	8.4	8.0	5.9	7.9	8.2	n.a
5 years	4.2	10.9	7.4	7.1	5.7	7.3	7.2	n.a
6 years	5.6	11.9	7.8	7.5	6.0	6.8	7.6	n.a
7 years	5.2	10.8	8.0	7.6	6.3	6.8	7.7	n.a
10 years	6.6	12.4	8.7	8.5	7.5	n.a	8.5	n.a
Inception	6.0	13.0	8.7	7.6	7.4	7.2	8.6	9.5

KOTAK FIXED MATURITY PLANS

Returns As On 29th April 2022	Kotak Group Short Term Bond Fund (AUM: ₹ 7,669.76 Lakhs)
1 month	-0.2
3 months	0.3
6 months	0.7
1 year	2.9
2 years	4.1
3 years	5.8
4 years	6.3
5 years	6.1
6 years	6.4
7 years	n.a
10 years	n.a
Inception	6.5

KOTAK PRIVILEDEGE ASSURANCE PLANS

Returns As On 29th April 2022	Kotak Advantage Multiplier Fund II (AUM: ₹ 0.44 Lakhs)
1 month	-1.4
3 months	-1.7
6 months	-2.0
1 year	-1.1
2 years	-0.3
3 years	1.7
4 years	2.6
5 years	2.4
6 years	2.4
7 years	2.7
10 years	3.6
Inception	4.2

Returns less than or equal to a year are absolute. Returns greater than a year are compounded annualised.

NO. OF FUNDS MANAGED BY FUND MANAGER								
Sr No.	Fund Manager	Equity	Debt	Balanced				
1	Manoj Bharadwaj	7	15	18				
2	Hemant Kanawala	5	NA	9				
3	Rohit Agarwal	2	NA	9				

Mr. Manoj Bharadwaj – Debt Fund Manager

Mr. Manoj Bharadwaj has over 18 years of experience in financial markets. Prior to joining Kotak Life in March 2022, he worked with ICICI Bank for over 15 years. Over the past decade, he was involved in trading various instruments in the fixed income space. At Kotak Life, his key responsibilities include management of fixed income portfolios in Unit Linked portfolios. He has completed his B.Com from Mumbai University and MMS in Finance from SIES College of Management Studies.

Mr. Hemant Kanawala – Head Equities

Mr. Kanawala has over 24 years of experience in capital markets, of which 19 years has been with Kotak Group. While in Kotak he has managed Funds in PMS, Offshore and Life Insurance

Mr. Kanawala has done PGDBM, IIM Lucknow (1995) and BE, Mumbai University (1993)

Mr. Rohit Agarwal – Equity Fund Manager

Mr. Rohit Agarwal has over 10 years of experience in capital markets, looks at the Unit Linked Equity funds at Kotak Life Insurance. Before joining Kotak in 2011, Mr. Agarwal was associated with JP Morgan for about 6 years. Rohit is a Bachelor of Commerce (2001) and has done PGDBM, Symbiosis Pune (2005).

PRODUCT - FUND MATRIX*



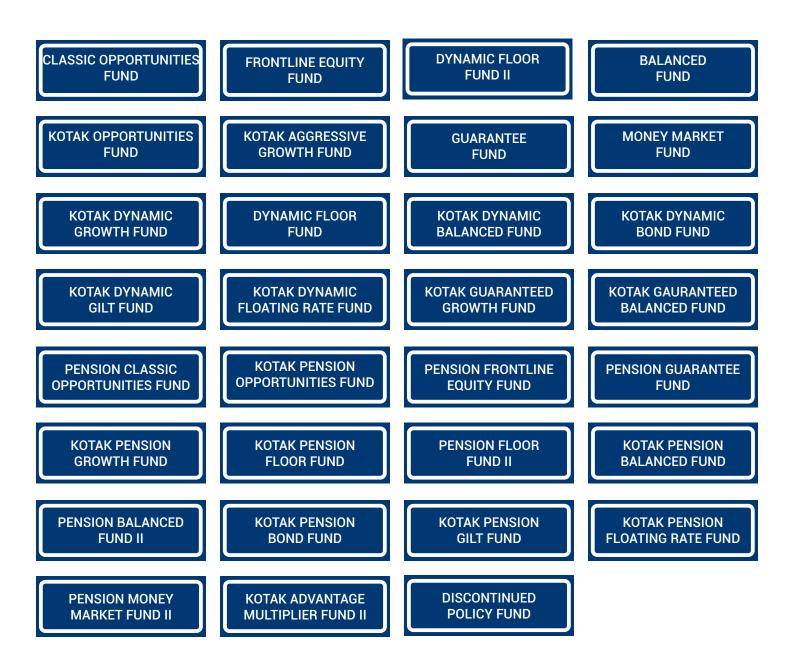
🖺 Market Outlook 🔓 Fund Performance 🔓 Contents 🔓 Individual Funds 🔓 Group Funds 🚮 🔇 🔪 🖂

		Kotak Wealth Insurance	Kotak Ace Investment	Kotak Single Invest Advantage	Kotak Headstart Child Assure	Kotak Platinum	Kotak Invest Maxima
	Classic Opportunities Fund	\checkmark	\checkmark	\checkmark	\checkmark	\checkmark	\checkmark
	Frontline Equity Fund	\checkmark	\checkmark	\checkmark	✓	\checkmark	✓
	Balanced Fund	\checkmark	\checkmark	×	\checkmark	\checkmark	\checkmark
Funds	Dynamic Bond Fund	\checkmark	\checkmark	\checkmark	\checkmark	\checkmark	\checkmark
Fur	Dynamic Floating Rate Fund	\checkmark	\checkmark	×	✓	\checkmark	×
	Money Market Fund	\checkmark	\checkmark	\checkmark	\checkmark	\checkmark	\checkmark
	Dynamic Gilt Fund	\checkmark	\checkmark	\checkmark	\checkmark	\checkmark	×
	Discontinued Policy Fund	\checkmark	\checkmark	\checkmark	✓	✓	✓

*currently active plans



Survey Outlook Survey Fund Performance Survey Contents Survey Individual Funds Survey Group Funds



INDIVIDUAL FUND CLASSIC OPPORTUNITIES FUND

(ULIF-033-16/12/09-CLAOPPFND-107)

🖞 Market Outlook 🔓 Fund Performance 🦉 Contents 🔓 Individual Funds 🔮 Group Funds 🚮 🔇 🔪 🖂

Investment Objective

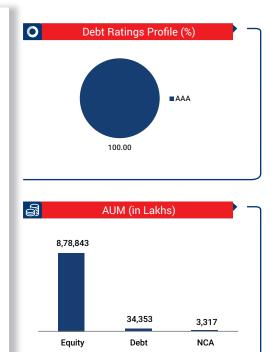
Aims to maximize opportunity for you through long-term capital growth, by holding a significant portion in a diversified and flexible mix of large / medium sized company equities


	Date of Inception	ר 🕨
16 th Dece	ember 2009	
ě	AUM (in Lakhs)	ר
9,16,513	31	
₹	NAV	ך 🕈
43.7517		
Ш.	Fund Manager	ך 🕈
Equity : Debt :	Hemant Kanawala Manoj Bharadwaj	
₫ <u></u>	Benchmark Details	ר 🕈
Equity - 1	00% (BSE 200)	
	Modified Duration	ר ו
Debt & N Market Ir	loney nstruments : 0.01	_

Asset Allocation		
	Approved (%)	Actual (%)
Equity	75 - 100	96
Gsec / Debt	00 - 25	0
MMI / Others	00 - 25	4

1	Performance Meter		
	Classic Opportunities Fund (%)	Benchmark (%)	
1 month	-2.2	-0.7	
3 months	-2.9	-0.4	
6 months	-3.9	-2.0	
1 year	16.6	18.8	
2 years	32.2	34.5	
3 years	15.0	15.0	
4 years	11.7	12.2	
5 years	11.8	12.9	
6 years	14.0	14.5	
7 years	12.0	11.8	
10 years	14.8	13.4	
Inception	12.7	10.7	
Past performance is not necessarily indicative of future performance			

Portfolio	
Holdings	% to Fund
Equity	95.89
Reliance Industries Ltd	8.76
ICICI Bank Ltd	6.28
Infosys Ltd	5.66
SBI ETF Nifty Bank	3.68
HDFC Bank Ltd	3.56
Larsen And Toubro Ltd	3.52
State Bank of India	3.43
Kotak Banking ETF - Dividend Payout Option	3.03
Bharti Airtel Ltd	2.79
Axis Bank Ltd	2.47
UltraTech Cement Ltd	2.33
Tata Consultancy Services Ltd	2.22
Bajaj Finance Ltd	2.20
Hindustan Unilever Ltd	1.83
S R F Ltd	1.76
Maruti Suzuki India Ltd	1.59
Hindalco Industries Ltd	1.56
Sun Pharmaceuticals Ltd	1.45
SBI Life Insurance Company Ltd	1.45
Mahindra & Mahindra Ltd	1.28
Others	35.02
MMI	3.75
NCA	0.36







FRONTLINE EQUITY FUND

(ULIF-034-17/12/09-FRLEQUFND-107)

🔓 Market Outlook 🔓 Fund Performance 🔓 Contents 🔓 Individual Funds 🔓 Group Funds 🚮 🔇 🔪 🖂

Investment Objective

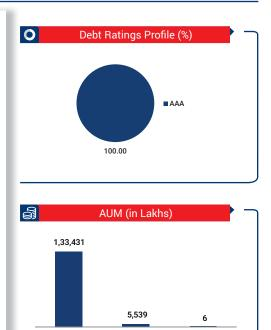
Aims for a high level of capital growth for you, by holding a significant portion in large sized company equities

🛗 Date of Inception	ר 🖊
17 th December 2009	J
	_
🤞 🛛 AUM (in Lakhs)	ר 🖊
1,38,975.46	J
₹ NAV	ר 🖊
41.6518	J
😃 Fund Manager	ך 🕇
Equity : Rohit Agarwal	ך 🕨
Equity : Rohit Agarwal Debt : Manoj Bharadwaj	
Equity : Rohit Agarwal	•)
Equity : Rohit Agarwal Debt : Manoj Bharadwaj	
Equity : Rohit Agarwal Debt : Manoj Bharadwaj	
Equity : Rohit Agarwal Debt : Manoj Bharadwaj	

C	Asset Allocation		
	Approved (%)	Actual (%)	
Equity	60 - 100	96	
Gsec / Debt	00 - 40	0	
MMI / Others	00 - 40	4	

F F	Performance Meter		
	Frontline Equity Fund (%)	Benchmark (%)	
1 month	-2.2	-0.8	
3 months	-3.4	-0.2	
6 months	-3.8	-1.9	
1 year	18.3	18.5	
2 years	35.1	32.9	
3 years	16.2	14.0	
4 years	13.0	12.0	
5 years	13.1	12.7	
6 years	14.7	14.1	
7 years	12.8	11.3	
10 years	14.8	12.8	
Inception	12.2	10.3	
Past performance is not necessarily indicative of future performance			

Portfolio	
Holdings	% to Fund
Equity	96.01
Reliance Industries Ltd	7.40
ICICI Bank Ltd	7.13
Infosys Ltd	5.83
Axis Bank Ltd	3.62
ICICI Prudential Bank ETF Nifty Bank Index	3.50
SBI ETF Nifty Bank	3.40
State Bank of India	3.35
Larsen And Toubro Ltd	3.05
Kotak Banking ETF - Dividend Payout Option	2.89
HDFC Bank Ltd	2.85
Tata Consultancy Services Ltd	2.76
Maruti Suzuki India Ltd	2.40
Bajaj Finance Ltd	2.24
S R F Ltd	2.19
UltraTech Cement Ltd	2.13
Mahindra & Mahindra Ltd	1.75
Bharti Airtel Ltd	1.61
SBI Life Insurance Company Ltd	1.52
Hindustan Unilever Ltd	1.51
Housing Development Finance Corp. Ltd	1.32
Others	33.55
MMI	3.99

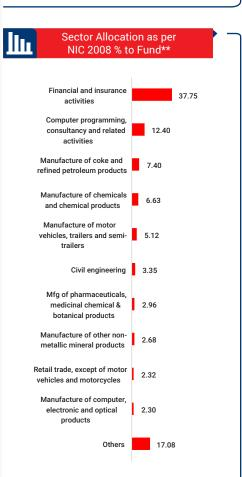


Debt

Equity

NCA

kotak life



\bigcirc	Asset Allocation		
	Approved (%)	Actual (%)	
Equity	60 - 100	96	
Gsec / Debt	00 - 40	0	
MMI / Others	00 - 40	4	


DYNAMIC FLOOR FUND II

(ULIF-035-17/12/09-DYFLRFND2-107)

🔓 Market Outlook 🔓 Fund Performance 🔓 Contents 🔓 Individual Funds 🔓 Group Funds 🚮 🔇 🔪 🖂

Investment Objective

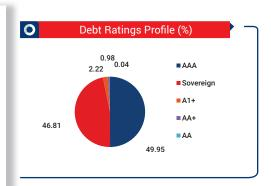
Aims to provide you with stable long-term inflation beating growth over medium to long-term and defend your capital against short-term capital shocks.



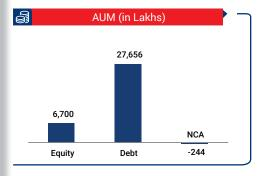
Asset Allocation		
	Approved (%)	Actual (%)
Equity	00 - 75	20
Gsec / Debt	00 - 100	75
MMI / Others	00 - 40	5

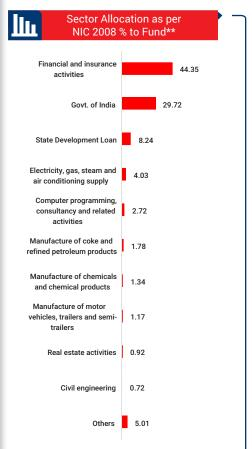
.	Performance Meter		
	Dynamic Floor Fund II (%)	Benchmark (%)	
1 month	-1.0	-1.3	
3 months	-0.8	-0.4	
6 months	-0.9	-0.9	
1 year	5.2	8.1	
2 years	7.3	14.9	
3 years	3.0	10.5	
4 years	3.9	10.1	
5 years	4.5	9.7	
6 years	6.1	10.3	
7 years	5.5	9.4	
10 years	6.8	10.2	
Inception	6.1	9.1	
Past performance is not necessarily indicative of future performance			

Portfolio	
Holdings	% to Fund
Equity	19.64
Reliance Industries Ltd	1.54
ICICI Bank Ltd	1.45
Infosys Ltd	1.28
ICICI Prudential Bank ETF Nifty Bank Index	0.81
Kotak Banking ETF - Dividend Payout Option	0.79
State Bank of India	0.73
Larsen And Toubro Ltd	0.69
Axis Bank Ltd	0.68
SBI ETF Nifty Bank	0.66
Tata Consultancy Services Ltd	0.57
Maruti Suzuki India Ltd	0.56
S R F Ltd	0.48
Mahindra & Mahindra Ltd	0.41
UltraTech Cement Ltd	0.39
HDFC Bank Ltd	0.39
Bajaj Finance Ltd	0.38
SBI Life Insurance Company Ltd	0.37
Bharti Airtel Ltd	0.33
Hindustan Unilever Ltd	0.30
P I Industries Ltd	0.30
Others	6.55
G-Sec	
	43.37
6.54% GOI - 17.01.2032	6.81
GOI FRB - 22.09.2033	5.32
6.67% GOI - 15.12.2035	3.88
1.44% INFLATION INDEX GS 2023	2.84
8.54% REC - 15.11.2028	2.64
6.79% GOI - 26.12.2029	2.61
6.24% MH SDL - 11.08.2026	1.56
7.69% GOI - 17.06.2043	1.10
GOI FRB - 04.10.2028	1.06
GOI FRB - 07.11.2024	0.93
Others	14.62
Corporate Debt	31.77
7.35% Bajaj Finance Ltd - 10.11.2022	2.70
8.56% REC - 29.11.2028	2.41
7.25% HDFC - 17.06.2030	1.56
7.85% PFC - 03.04.2028	1.55
8.55% HDFC - 27.03.2029	1.55
8.5383% Bajaj Finance Ltd - 07.06.2022	1.27
7.05% Embassy Office Parks REIT - 18.10.2026	0.92
7.09% HDB Financial services Ltd - 17.04.2023	0.84
9.39% LIC Housing Finance - 23.08.2024 - P - 26.08.15	0.81
5.78% HDFC - 25.11.2025	0.77
Others	17.38
MMI	5.93



kotak life





BALANCED FUND

(ULIF-037-21/12/09-BALKFND-107)

🔓 Market Outlook 🔓 Fund Performance 🗳 Contents 🔓 Individual Funds 🗳 Group Funds 🚮 < 🔪 🖂

kotak life

Investment Objective

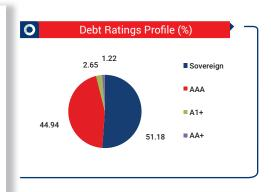
Aims for moderate growth for you by holding a diversified mix of equities and fixed interest instruments.

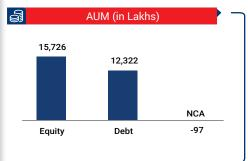
Date of Inception 21 th December 2009	
21 th December 2009	
🭝 🛛 AUM (in Lakhs)	
27,951.48	
3	
₹ NAV	
33.2252	
😃 Fund Manager	
Equity : Rohit Agarwal	
Debt : Manoj Bharadwaj	
Benchmark Details	
Equity - 60% (BSE 100);	
Debt - 40% (Crisil Composite Bond)
Modified Duration	
Debt & Money Market Instruments : 3.55	
market instruments . 3.33	'
Asset Allocation	ſ


Asset Allocation		
	Approved (%)	Actual (%)
Equity	30 - 60	56
Gsec / Debt	20 - 70	34
MMI / Others	00 - 40	10

Performance Meter		
	Balanced Fund (%)	Benchmark (%)
1 month	-1.4	-0.9
3 months	-2.0	0.0
6 months	-2.3	-0.8
1 year	11.0	12.2
2 years	19.8	21.5
3 years	11.5	12.2
4 years	10.1	10.9
5 years	9.9	10.9
6 years	10.9	11.8
7 years	10.0	10.3
10 years	11.6	11.3
Inception	10.2	9.7

Portfolio	
Holdings	% to Fund
Equity	56.26
Reliance Industries Ltd	4.46
ICICI Bank Ltd	4.13
Infosys Ltd	3.61
ICICI Prudential Bank ETF Nifty Bank Index	2.08
Larsen And Toubro Ltd	1.93
State Bank of India	1.88
SBI ETF Nifty Bank	1.84
Tata Consultancy Services Ltd	1.69
Axis Bank Ltd	1.60
	1.59
Kotak Banking ETF - Dividend Payout Option S R F Ltd	
	1.50
Maruti Suzuki India Ltd	1.49
Mahindra & Mahindra Ltd	1.31
UltraTech Cement Ltd	1.14
HDFC Bank Ltd	1.11
SBI Life Insurance Company Ltd	1.06
Hindustan Unilever Ltd	0.94
Bharti Airtel Ltd	0.94
Housing Development Finance Corp. Ltd	0.85
Jindal Steel and Power Ltd	0.78
Others	20.33
G-Sec	24.76
6.54% GOI - 17.01.2032	4.95
GOI FRB - 22.09.2033	3.92
6.67% GOI - 15.12.2035	2.45
6.95% GOI - 16.12.2061	1.28
6.42% NABARD - 25.11.2030	1.15
6.24% MH SDL - 11.08.2026	1.09
8.15% GOI FCI Bonds - 16.10.22	0.91
8.54% REC - 15.11.2028	0.62
GOI FRB - 07.11.2024	0.61
GOI FRB - 04.10.2028	0.60
Others	7.18
Corporate Debt	9.07
7.35% Bajaj Finance Ltd - 10.11.2022	0.94
5.65% Bajaj Finance Ltd - 10.05.2024	0.54
7.05% Embassy Office Parks REIT - 18.10.2026	0.56
8.56% REC - 29.11.2028	0.50
7.09% HDB Financial services Ltd - 17.04.2023	
	0.47
5.78% HDFC - 25.11.2025	0.42
7.40% Muthoot Finance Ltd - 05.01.2024	0.40
7.85% PFC - 03.04.2028	0.37
7.34% PGC - 15.07.2034	0.37
6.00% HDFC - 29.05.2026	0.35
A.1	
Others MMI	4.08 10.25







KOTAK OPPORTUNITIES FUND

(ULIF-029-02/10/08-0PPFND-107)

🚡 Market Outlook 🔓 Fund Performance 🖺 Contents 🔓 Individual Funds 🔓 Group Funds 🚮 🔍 🔪 🖂

Investment Objective

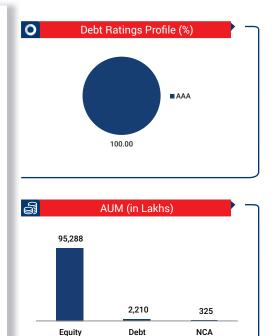
Aims to maximize opportunity for long term capital growth, by holding a significant portion in a diversified and flexible mix of large/medium sized company equities.

Da	ate of Inceptior	
02 nd Octob	er 2008	
<u>م</u>	AUM (in Lakhs)	- (
97,822.95	(
-		
<u>イ</u> 74.9078	NAV	
14.5010		
F	Fund Manager	ר 🕇
Equity : Debt :	Hemant Kanawa Manoj Bharadwa	
De Be	nchmark Detai	ls 🔰
Equity - 10	0% (BSE 200)	
M	odified Duratio	n –
<u> </u>		

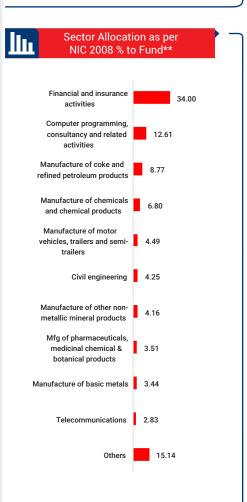
⊕	Asset Allocation		
	Approved (%)	Actual (%)	
Equity	75 - 100	97	
Gsec / Debt	00 - 25	0	
MMI / Others	00 - 25	3	

Performance Meter		
	Opportunities Fund (%)	Benchmark (%)
1 month	-2.4	-0.7
3 months	-3.2	-0.4
6 months	-4.4	-2.0
1 year	15.9	18.8
2 years	31.5	34.5
3 years	14.3	15.0
4 years	10.9	12.2
5 years	11.0	12.9
6 years	13.3	14.5
7 years	11.3	11.8
10 years	14.1	13.4
Incep- tion	16.0	12.0
Past performance is not necessarily indicative of future performance		

💼 Portfolio	
Holdings	% to Fund
Equity	97.41
Reliance Industries Ltd	8.77
ICICI Bank Ltd	6.33
Infosys Ltd	5.76
SBI ETF Nifty Bank	3.67
HDFC Bank Ltd	3.58
Larsen And Toubro Ltd	3.52
State Bank of India	3.47
Kotak Banking ETF - Dividend Payout Option	3.10
Bharti Airtel Ltd	2.83
Axis Bank Ltd	2.51
UltraTech Cement Ltd	2.34
Bajaj Finance Ltd	2.27
Tata Consultancy Services Ltd	2.20
S R F Ltd	1.84
Hindustan Unilever Ltd	1.83
Maruti Suzuki India Ltd	1.60
Hindalco Industries Ltd	1.58
Sun Pharmaceuticals Ltd	1.53
SBI Life Insurance Company Ltd	1.47
ICICI Prudential Bank ETF Nifty Bank Index	1.30
Others	35.90
MMI	2.26
NCA	0.33



kotak life



KOTAK AGGRESSIVE GROWTH FUND

(ULIF-018-13/09/04-AGRGWTFND-107)

📱 Market Outlook 📲 Fund Performance 📲 Contents 📲 Individual Funds 🖺 Group Funds 🚮 🔍 🔪 🖂

kotak life

Investment Objective

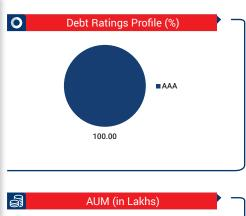
Aims for a high level of capital growth by holding a significant portion in large sized company equities.

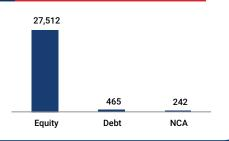
:::	Date of Inception	ר ר
13th Sept	ember 2004	
X		-
28,218.86	AUM (in Lakhs)	
₹	NAV	
123.1677		
<u></u>	Fund Manager	ר 📘
Equity :	Rohit Agarwal	
Debt :	Manoj Bharadwaj	
В	enchmark Details	ר 🕨
Equity - 1	00% (BSE 100)	_
(L)	Iodified Duration	ך
	oney	

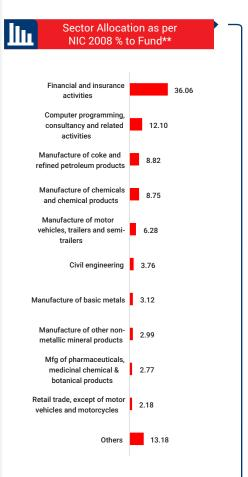
œ	Asset Allocation		
	Approved (%)	Actual (%)	
Equity	60 - 100	97	
Gsec / Debt	00 - 40	0	
MMI / Others	00 - 40	3	

Performance Meter		
	Aggressive Growth Fund (%)	Benchmark (%)
1 month	-2.0	-0.8
3 months	-3.0	-0.2
6 months	-4.0	-1.9
1 year	16.0	18.5
2 years	31.6	32.9
3 years	14.0	14.0
4 years	11.4	12.0
5 years	11.8	12.7
6 years	13.5	14.1
7 years	11.6	11.3
10 years	13.9	12.8
Inception	15.3	13.3
Past performance is not necessarily indicative of future performance		

Portfolio	
Holdings	% to Fund
Equity	97.50
Reliance Industries Ltd	8.82
ICICI Bank Ltd	7.52
Infosys Ltd	6.36
SBI ETF Nifty Bank	4.95
Larsen And Toubro Ltd	3.76
State Bank of India	3.72
Kotak Banking ETF - Dividend Payout Option	3.70
ICICI Prudential Bank ETF Nifty Bank Index	3.67
Tata Consultancy Services Ltd	3.23
Axis Bank Ltd	3.11
S R F Ltd	2.87
Maruti Suzuki India Ltd	2.71
Mahindra & Mahindra Ltd	2.51
HDFC Bank Ltd	2.41
UltraTech Cement Ltd	2.14
Hindustan Unilever Ltd	2.13
Housing Development Finance Corp. Ltd	2.03
Titan Industries Ltd	1.92
Bharti Airtel Ltd	1.82
Bajaj Finance Ltd	1.78
Others	26.33
MMI	1.65
NCA	0.86







GUARANTEE FUND

(ULIF-048-05/02/10-GRTFND-107)

🚡 Market Outlook 🔓 Fund Performance 🔓 Contents 🔓 Individual Funds 🔓 Group Funds 🚮 🔇 🔪 🖂

Investment Objective

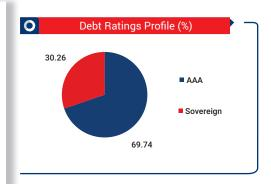
Aims to provide stable, long-term inflation beating growth over medium to long-term and defend capital against short-term capital shocks

	Date of Ince	ption
05 th Fe	bruary 2010	
٨	AUM (in La	khs)
522.56		
₹	NAV	
25.270	2	
<u>u</u>	Fund Mana	ager
Equity		
Debt :	Manoj Bha	aradwaj
বাহ	Benchmark [Detaile
	37.5% (Nifty);	Jetans
	57.5% (Crisil Con	nposite Bond)
\odot	Modified Du	ration
	Money Instruments :	1.85
Ċ	Asset Alloc	ation
	Approved (%)	Actual (%)

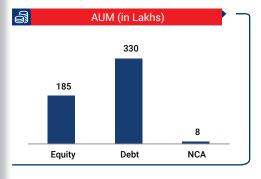
\cup		
	Approved (%)	Actual (%)
Equity	00 - 75	35
Gsec / Debt	00 - 100	46
MMI / Others	00 - 100	19


F F	Performance Meter	
	Guarantee Fund (%)	Benchmark (%)
1 month	-1.0	-1.3
3 months	-0.7	-0.4
6 months	-1.3	-0.9
1 year	10.3	8.1
2 years	15.3	14.9
3 years	7.9	10.5
4 years	7.8	10.1
5 years	8.1	9.7
6 years	8.7	10.3
7 years	7.6	9.4
10 years	8.3	10.2
Inception	7.9	9.4

🛑 Portfolio	
Holdings	% to Fund
Equity	35.35
Reliance Industries Ltd	3.27
Infosys Ltd	2.50
HDFC Bank Ltd	2.16
ICICI Bank Ltd	1.84
Tata Consultancy Services Ltd	1.59
I T C Ltd	1.44
Housing Development Finance Corp. Ltd	1.43
Larsen And Toubro Ltd	1.36
Hindustan Unilever Ltd	1.28
Bharti Airtel Ltd	1.24
Asian Paints Ltd	0.93
Maruti Suzuki India Ltd	0.78
Sun Pharmaceuticals Ltd	0.77
Axis Bank Ltd	0.68
Mahindra & Mahindra Ltd	0.68
State Bank of India	0.68
Bajaj Finance Ltd	0.63
Power Grid Corporation of India Ltd	0.60
UltraTech Cement Ltd	0.58
National Thermal Power Corporation Ltd	0.57
Others	10.31
G-Sec	21.07
1.44% INFLATION INDEX GS 2023	8.48
7.10% PFC - 11.01.2027	1.94
9.72% PN SDL - 28.08.2023	0.83
8.90% KA SDL - 19.12.2022	0.69
8.30% Fertilizer Co GOI - 07.12.23	0.64
8.58% GJ SDL - 23.01.2023	0.31
8.72% TN SDL -19.09.2026	0.31
8.84% PN SDL - 11.06.2024	0.30
7.04% GJ SDL - 07.08.2026	0.29
6.65% Fertilizer Co GOI - 29.01.23	0.28
Others	6.99
Corporate Debt	24.92
7.85% PFC - 03.04.2028	5.96
9.30% PGC - 28.06.2024	2.57
9.30% PGC - 28.06.2022	2.37
9.39% LIC Housing Finance - 23.08.2024 - P - 26.08.15	2.04
9.24% LIC Housing Finance - 30.09.2024	2.02
8.57% REC - 21.12.2024	2.02
7.95% REC - 12.03.2027	2.02
7.63% PFC - 14.08.2026	1.97
7.35% Bajaj Finance Ltd - 10.11.2022	1.94
7.83% LIC Housing Finance - 25.09.2026 P 26.11.2020	1.94
Others	0.05
MMI	17.22
NCA	1.44



kotak life



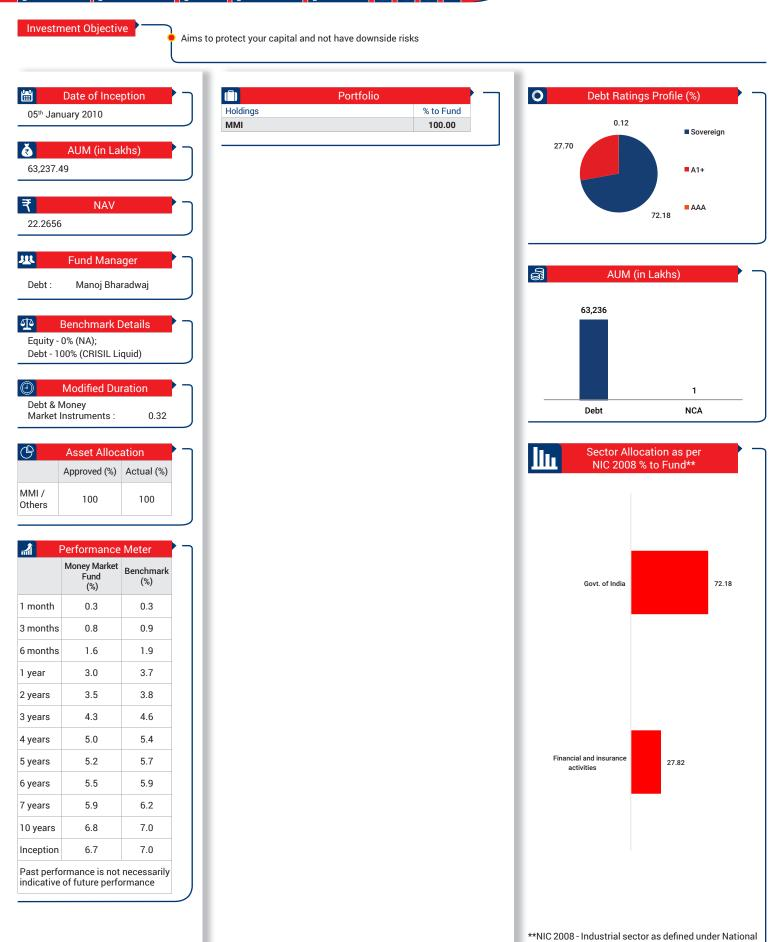


MONEY MARKET FUND

(ULIF-041-05/01/10-MNMKKFND-107)

🚡 Market Outlook 🔓 Fund Performance 🖺 Contents 🔓 Individual Funds 🔓 Group Funds 🚮 🔇 🔪 🖂





Industrial Classification 2008.

KOTAK DYNAMIC GROWTH FUND

(ULIF-012-27/06/03-DYGWTFND-107)

🚡 Market Outlook 🔓 Fund Performance 🔓 Contents 🔓 Individual Funds 🔓 Group Funds 🚮 < 🔪 🖂

kotak life

Investment Objective

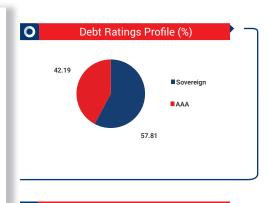
Aims for a high level of capital growth by holding a significant portion in large sized company equities.

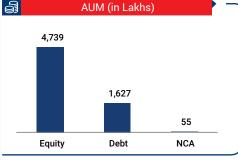
🛗 Date of Inception	-
27 th June 2003	
👌 AUM (in Lakhs)	
6,421.90	
₹ NAV	
118.3652	
	_
😃 Fund Manager	-
Equity : Rohit Agarwal	
Debt : Manoj Bharadwaj	_
	_
Benchmark Details	
Equity - 80% (BSE 100); Debt - 20% (Crisil Composite Bond)	
	_
Modified Duration	_
Debt & Money	
Market Instruments : 3.83	
🕒 Asset Allocation	

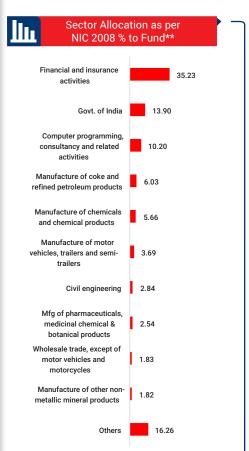
G	Asset Allocation	
	Approved (%)	Actual (%)
Equity	40 - 80	74
Gsec / Debt	20 - 60	22
MMI / Others	00 - 40	4

Performance Meter		
	Kotak Dynamic Growth Fund (%)	Benchmark (%)
1 month	-2.0	-0.8
3 months	-2.5	-0.1
6 months	-2.5	-1.4
1 year	15.2	15.3
2 years	26.3	27.1
3 years	13.4	13.2
4 years	11.3	11.6
5 years	11.2	11.9
6 years	12.5	13.0
7 years	11.1	10.8
10 years	13.0	12.1
Inception	14.0	13.2
Past performance is not necessarily indicative of future performance		

Portfolio	
Holdings	% to Fund
Equity	73.80
Reliance Industries Ltd	6.03
ICICI Bank Ltd	5.97
Infosys Ltd	5.41
SBI ETF Nifty Bank	3.28
ICICI Prudential Bank ETF Nifty Bank Index	3.04
Larsen And Toubro Ltd	2.69
State Bank of India	2.59
Axis Bank Ltd	2.49
Tata Consultancy Services Ltd	2.15
Maruti Suzuki India Ltd	2.03
S R F Ltd	1.99
Mahindra & Mahindra Ltd	1.47
HDFC Bank Ltd	1.47
Bajaj Finance Ltd	1.44
SBI Life Insurance Company Ltd	1.37
UltraTech Cement Ltd	1.32
Bharti Airtel Ltd	1.30
Brigade Enterprises Ltd	1.12
Hindustan Unilever Ltd	1.12
Sun Pharmaceuticals Ltd	1.04
Others	24.45
G-Sec	15.33
5.74% GOI - 15.11.2026	1.65
7.59% GOI - 11.01.2026	1.61
6.67% GOI - 15.12.2035	1.47
7.16% GOI - 20.09.2050	1.36
8.17% GOI - 01.12.2044	0.93
6.79% GOI - 15.05.2027	0.84
6.65% Fertilizer Co GOI - 29.01.23	0.79
8.30% GOI - 02.07.2040	0.68
8.70% REC - 28.09.2028	0.68
7.72% GOI - 26.10.2055	0.62
Others	4.70
Corporate Debt	7.13
7.20% HDFC - 13.04.2023	5.82
8.56% REC - 29.11.2028	0.51
8.65% PFC - 28.12.2024	0.49
9.02% REC - 19.11.2022	0.32
MMI	2.88
NCA	0.86







DYNAMIC FLOOR FUND

(ULIF-028-14/11/06-DYFLRFND-107)

🚡 Market Outlook 🔓 Fund Performance 🔓 Contents 🔓 Individual Funds 🔓 Group Funds 🚮 🔇 🔪 🖂

Investment Objective

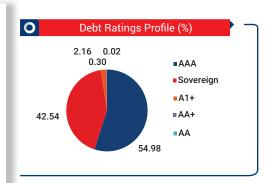
Aims to provide you with stable long-term inflation beating growth over medium to long-term and defend your capital against short-term capital shocks.

*	Date of Inception
14 th No	ovember 2006
Č	AUM (in Lakhs)
64,044	.24
₹	NAV
32.018	3
ш	Fund Manager
Equity	
Debt :	Manoj Bharadwaj
ন্দ্	Benchmark Details
Equity	- 37.5% (Nifty);
Debt - (62.5% (Crisil Composite Bond)
\odot	Modified Duration
	Money Instruments : 3.86
G	Asset Allocation

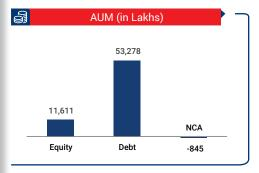
G	Asset Allocation	
	Approved (%)	Actual (%)
Equity	00 - 75	18
Gsec / Debt	00 - 100	68
MMI / Others	00 - 40	14

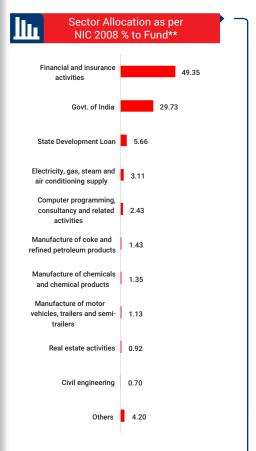
Performance Meter		
	Dynamic Floor Fund (%)	Benchmark (%)
1 month	-1.0	-1.3
3 months	-0.9	-0.4
6 months	-1.3	-0.9
1 year	4.1	8.1
2 years	6.3	14.9
3 years	2.7	10.5
4 years	3.7	10.1
5 years	4.2	9.7
6 years	5.7	10.3
7 years	5.3	9.4
10 years	6.4	10.2
Inception	7.8	9.1
Past performance is not necessarily indicative of future performance		

Portfolio	
Holdings	% to Fund
Equity	18.13
Reliance Industries Ltd	1.43
ICICI Bank Ltd	1.39
Infosys Ltd	1.19
ICICI Prudential Bank ETF Nifty Bank Index	0.80
SBI ETF Nifty Bank	0.75
State Bank of India	0.68
Axis Bank Ltd	0.65
Larsen And Toubro Ltd	0.63
Tata Consultancy Services Ltd	0.55
Kotak Banking ETF - Dividend Payout Option	0.53
Maruti Suzuki India Ltd	0.50
Mahindra & Mahindra Ltd	0.46
S R F Ltd	0.44
HDFC Bank Ltd	0.37
SBI Life Insurance Company Ltd	0.35
Bharti Airtel Ltd	0.33
Hindustan Unilever Ltd	0.31
Titan Industries Ltd	0.31
UltraTech Cement Ltd	0.31
Somany Ceramics Ltd	0.25
Others	5.94
G-Sec	40.09
6.54% GOI - 17.01.2032	6.59
GOI FRB - 22.09.2033	5.38
6.79% GOI - 26.12.2029	3.91
6.67% GOI - 15.12.2035	3.70
6.95% GOI - 16.12.2061	2.16
8.54% REC - 15.11.2028	2.01
1.44% INFLATION INDEX GS 2023	1.43
6.99% UP SDL - 27.10.2031	1.15
6.45% REC - 07.01.2031	0.97
GOI FRB - 04.10.2028	0.95
Others	11.85
Corporate Debt	27.52
6.99% IRFC - 04.06.2041	2.16
5.78% HDFC - 25.11.2025	1.92
8.56% REC - 29.11.2028	1.84
8.55% HDFC - 27.03.2029	1.74
7.85% PFC - 03.04.2028	1.35
5.65% Bajaj Finance Ltd - 10.05.2024	1.03
7.05% Embassy Office Parks REIT - 18.10.2026	0.92
7.35% Bajaj Finance Ltd - 10.11.2022	0.87
7.09% HDB Financial services Ltd - 17.04.2023	0.75
7.50% Sundaram Finance - 07.11.2022	0.62
Others	14.33
MMI	15.58
	-1.32



kotak life





KOTAK DYNAMIC BALANCED FUND

(ULIF-009-27/06/03-DYBALFND-107)

🖫 Market Outlook 🔓 Fund Performance 📲 Contents 🕞 Individual Funds 🕞 Group Funds 🚮 🔇 🔪 🖂

kotak life

Investment Objective

Aims for moderate growth by holding a diversified mix of equities and fixed interest instruments.

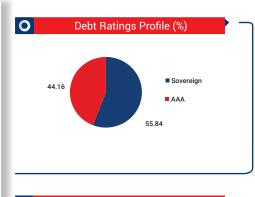
1	Date of Incept	tion
27 th June	2003	
5	AUM (in Lakł	ns)
1,872.66		
Ŧ	NAV	
88.2985		
U.	Fund Manag	er
Equity :	Hemant Kan	
Debt :	Manoj Bhara	dwaj
B	enchmark De	tails
Equity - 6	0% (BSE 100);	
Debt - 40°	% (Crisil Compo	osite Bond)
	/lodified Dura	tion
Debt & M Market In	oney struments :	1 79

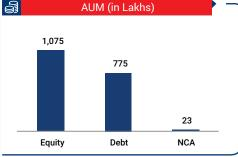
Ċ	Asset Allocation		
	Approved (%)	Actual (%)	
Equity	30 - 60	57	
Gsec / Debt	20 - 70	33	
MMI / Others	00 - 40	10	

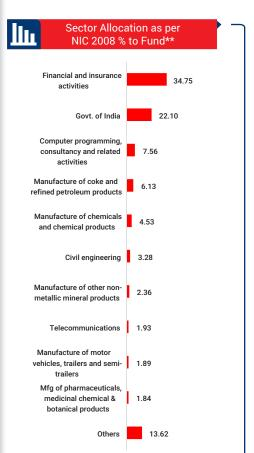
🔏 F	Performance Meter		
	Dynamic Balanced Fund (%)	Benchmark (%)	
1 month	-1.1	-0.9	
3 months	-1.7	0.0	
6 months	-2.2	-0.8	
1 year	9.2	12.2	
2 years	15.4	21.5	
3 years	9.0	12.2	
4 years	8.3	10.9	
5 years	8.4	10.9	
6 years	9.7	11.8	
7 years	9.0	10.3	
10 years	10.9	11.3	
Inception	12.2	11.8	
Past performance is not necessarily indicative of future performance			

		_			
		ר (Bharti Airtel Ltd		
anawala			Hindustan Unilever Ltd		
	radwaj		Kotak Banking ETF - Dividend I		
1	lauwaj		ITCLtd		
			UltraTech Cement Ltd		
	Details	רי	Titan Industries Ltd		
));		Housing Development Finance		
I	Maruti Suzuki India Ltd				
			Bajaj Finance Ltd		
	ration		Axis Bank Ltd		
	ation		Sun Pharmaceuticals Ltd		
1.79			Shree Cement Ltd		
1.79			Others		
			G-Sec		
	ation	ר	6.18% GOI - 04.11.2024		
	Actual (%)		8.15% GOI FCI Bonds - 16.10.2		
			1.44% INFLATION INDEX GS 20		
	57		6.67% GOI - 17.12.2050		
			8.30% Fertilizer Co GOI - 07.12.		
	33		6.97% GOI - 06.09.2026		
			8.72% TN SDL -19.09.2026		
			6.65% Fertilizer Co GOI - 29.01.		
	10				
	10		8.44% RJ SDL - 27.06.2028		
	10		8.44% RJ SDL - 27.06.2028 9.72% PN SDL - 28.08.2023		
			8.44% RJ SDL - 27.06.2028 9.72% PN SDL - 28.08.2023 Others		
<u> </u>	10 Meter		8.44% RJ SDL - 27.06.2028 9.72% PN SDL - 28.08.2023 Others Corporate Debt		
	Meter Benchmark		8.44% RJ SDL - 27.06.2028 9.72% PN SDL - 28.08.2023 Others Corporate Debt 7.20% HDFC - 13.04.2023		
	Meter		8.44% RJ SDL - 27.06.2028 9.72% PN SDL - 28.08.2023 Others Corporate Debt 7.20% HDFC - 13.04.2023 8.56% REC - 29.11.2028		
	Meter Benchmark (%)		8.44% RJ SDL - 27.06.2028 9.72% PN SDL - 28.08.2023 Others Corporate Debt 7.20% HDFC - 13.04.2023 8.56% REC - 29.11.2028 7.85% PFC - 03.04.2028		
	Meter Benchmark		8.44% RJ SDL - 27.06.2028 9.72% PN SDL - 28.08.2023 Others Corporate Debt 7.20% HDFC - 13.04.2023 8.56% REC - 29.11.2028 7.85% PFC - 03.04.2028 8.85% PGC - 19.10.2025		
	Meter Benchmark (%)		8.44% RJ SDL - 27.06.2028 9.72% PN SDL - 28.08.2023 Others Corporate Debt 7.20% HDFC - 13.04.2023 8.56% REC - 29.11.2028 7.85% PFC - 03.04.2028		
	Meter Benchmark (%) -0.9 0.0		8.44% RJ SDL - 27.06.2028 9.72% PN SDL - 28.08.2023 Others Corporate Debt 7.20% HDFC - 13.04.2023 8.56% REC - 29.11.2028 7.85% PFC - 03.04.2028 8.85% PGC - 19.10.2025 9.39% LIC Housing Finance - 23		
	Meter Benchmark (%) -0.9		8.44% RJ SDL - 27.06.2028 9.72% PN SDL - 28.08.2023 Others Corporate Debt 7.20% HDFC - 13.04.2023 8.56% REC - 29.11.2028 7.85% PFC - 03.04.2028 8.85% PGC - 19.10.2025 9.39% LIC Housing Finance - 2: 26.08.15		
	Meter Benchmark (%) -0.9 0.0		8.44% RJ SDL - 27.06.2028 9.72% PN SDL - 28.08.2023 Others Corporate Debt 7.20% HDFC - 13.04.2023 8.56% REC - 29.11.2028 7.85% PFC - 03.04.2028 8.85% PGC - 19.10.2025 9.39% LIC Housing Finance - 2: 26.08.15 8.57% REC - 21.12.2024		
	Meter Benchmark (%) -0.9 0.0 -0.8		8.44% RJ SDL - 27.06.2028 9.72% PN SDL - 28.08.2023 Others Corporate Debt 7.20% HDFC - 13.04.2023 8.56% REC - 29.11.2028 7.85% PFC - 03.04.2028 8.85% PGC - 19.10.2025 9.39% LIC Housing Finance - 23 26.08.15 8.57% REC - 21.12.2024 10.08% IOT Utkal Energy Service		
	Meter Benchmark (%) -0.9 0.0 -0.8 12.2		8.44% RJ SDL - 27.06.2028 9.72% PN SDL - 28.08.2023 Others Corporate Debt 7.20% HDFC - 13.04.2023 8.56% REC - 29.11.2028 7.85% PFC - 03.04.2028 8.85% PFC - 03.04.2028 8.85% PGC - 19.10.2025 9.39% LIC Housing Finance - 22 26.08.15 8.57% REC - 21.12.2024 10.08% IOT Utkal Energy Servic 20.03.2026 10.08% IOT Utkal Energy Servic		
	Meter Benchmark (%) -0.9 0.0 -0.8 12.2 21.5		8.44% RJ SDL - 27.06.2028 9.72% PN SDL - 28.08.2023 Others Corporate Debt 7.20% HDFC - 13.04.2023 8.56% REC - 29.11.2028 7.85% PFC - 03.04.2028 8.85% PGC - 19.10.2025 9.39% LIC Housing Finance - 22 26.08.15 8.57% REC - 21.12.2024 10.08% IOT Utkal Energy Servic 20.03.2026 10.08% IOT Utkal Energy Servic 20.03.2025 10.08% IOT Utkal Energy Servic		
	Meter Benchmark (%) -0.9 0.0 -0.8 12.2 21.5 12.2 10.9		8.44% RJ SDL - 27.06.2028 9.72% PN SDL - 28.08.2023 Others Corporate Debt 7.20% HDFC - 13.04.2023 8.56% REC - 29.11.2028 7.85% PFC - 03.04.2028 8.85% PGC - 19.10.2025 9.39% LIC Housing Finance - 22 26.08.15 8.57% REC - 21.12.2024 10.08% IOT Utkal Energy Servic 20.03.2026 10.08% IOT Utkal Energy Servic 20.03.2025 10.08% IOT Utkal Energy Servic 20.03.2024 10.08% IOT Utkal Energy Servic		
	Meter Benchmark (%) -0.9 0.0 -0.8 12.2 21.5 12.2 10.9 10.9		8.44% RJ SDL - 27.06.2028 9.72% PN SDL - 28.08.2023 Others Corporate Debt 7.20% HDFC - 13.04.2023 8.56% REC - 29.11.2028 7.85% PFC - 03.04.2028 8.85% PGC - 19.10.2025 9.39% LIC Housing Finance - 22 26.08.15 8.57% REC - 21.12.2024 10.08% IOT Utkal Energy Servic 20.03.2026 10.08% IOT Utkal Energy Servic 20.03.2025 10.08% IOT Utkal Energy Servic 20.03.2024 10.08% IOT Utkal Energy Servic 20.03.2024		
	Meter Benchmark (%) -0.9 0.0 -0.8 12.2 21.5 12.2 10.9		8.44% RJ SDL - 27.06.2028 9.72% PN SDL - 28.08.2023 Others Corporate Debt 7.20% HDFC - 13.04.2023 8.56% REC - 29.11.2028 7.85% PFC - 03.04.2028 8.85% PGC - 19.10.2025 9.39% LIC Housing Finance - 2: 26.08.15 8.57% REC - 21.12.2024 10.08% IOT Utkal Energy Servic 20.03.2026 10.08% IOT Utkal Energy Servic 20.03.2025 10.08% IOT Utkal Energy Servic 20.03.2024 10.08% IOT Utkal Energy Servic 20.03.2024 10.08% IOT Utkal Energy Servic 20.03.2023 Others		
	Meter Benchmark (%) -0.9 0.0 -0.8 12.2 21.5 12.2 10.9 10.9		8.44% RJ SDL - 27.06.2028 9.72% PN SDL - 28.08.2023 Others Corporate Debt 7.20% HDFC - 13.04.2023 8.56% REC - 29.11.2028 7.85% PFC - 03.04.2028 8.85% PGC - 19.10.2025 9.39% LIC Housing Finance - 2: 26.08.15 8.57% REC - 21.12.2024 10.08% IOT Utkal Energy Servic 20.03.2026 10.08% IOT Utkal Energy Servic 20.03.2025 10.08% IOT Utkal Energy Servic 20.03.2024 10.08% IOT Utkal Energy Servic 20.03.2023 Others MMI		
	Meter Benchmark (%) -0.9 0.0 -0.8 12.2 21.5 12.2 10.9 10.9 10.9 11.8		8.44% RJ SDL - 27.06.2028 9.72% PN SDL - 28.08.2023 Others Corporate Debt 7.20% HDFC - 13.04.2023 8.56% REC - 29.11.2028 7.85% PFC - 03.04.2028 8.85% PGC - 19.10.2025 9.39% LIC Housing Finance - 2: 26.08.15 8.57% REC - 21.12.2024 10.08% IOT Utkal Energy Servic 20.03.2026 10.08% IOT Utkal Energy Servic 20.03.2025 10.08% IOT Utkal Energy Servic 20.03.2024 10.08% IOT Utkal Energy Servic 20.03.2023 Others MMI		

Portfolio	
Holdings	% to Fund
Equity	57.38
ICICI Bank Ltd	5.04
Reliance Industries Ltd	4.79
Infosys Ltd	4.16
HDFC Bank Ltd	3.63
Larsen And Toubro Ltd	2.85
SBI ETF Nifty Bank	2.78
Tata Consultancy Services Ltd	2.56
Asian Paints Ltd	1.90
Bharti Airtel Ltd	1.87
Hindustan Unilever Ltd	1.56
Kotak Banking ETF - Dividend Payout Option	1.55
ITCLtd	1.43
UltraTech Cement Ltd	1.43
Titan Industries Ltd	1.41
	1.15
Housing Development Finance Corp. Ltd	
Maruti Suzuki India Ltd	1.01
Bajaj Finance Ltd Axis Bank Ltd	1.00
	0.98
Sun Pharmaceuticals Ltd	0.97
Shree Cement Ltd	0.96
Others	14.69
G-Sec	23.12
6.18% GOI - 04.11.2024	18.87
8.15% GOI FCI Bonds - 16.10.22	1.35
1.44% INFLATION INDEX GS 2023	0.98
5.67% GOI - 17.12.2050	0.28
3.30% Fertilizer Co GOI - 07.12.23	0.11
6.97% GOI - 06.09.2026	0.10
8.72% TN SDL -19.09.2026	0.06
6.65% Fertilizer Co GOI - 29.01.23	0.05
8.44% RJ SDL - 27.06.2028	0.05
9.72% PN SDL - 28.08.2023	0.05
Others	1.24
Corporate Debt	9.75
7.20% HDFC - 13.04.2023	4.31
8.56% REC - 29.11.2028	1.16
7.85% PFC - 03.04.2028	1.11
8.85% PGC - 19.10.2025	0.72
9.39% LIC Housing Finance - 23.08.2024 - P - 26.08.15	0.57
8.57% REC - 21.12.2024	0.56
10.08% IOT Utkal Energy Services Limited - 20.03.2026	0.35
10.08% IOT Utkal Energy Services Limited - 20.03.2025	0.29
10.08% IOT Utkal Energy Services Limited - 20.03.2024	0.28
10.08% IOT Utkal Energy Services Limited - 20.03.2023	0.27
Others	0.12
MMI	8.54







DYNAMIC BOND FUND

(ULIF-015-15/04/04-DYBNDFND-107)

📱 Market Outlook 🔓 Fund Performance 🗳 Contents 🗳 Individual Funds 🗳 Group Funds 🚮 🔇 🔪 🖂

Investment Objective

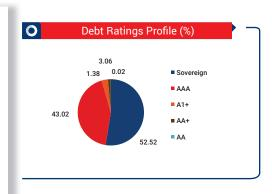
Aims to preserve capital and minimize downside risk, with investment in debt and government instruments.

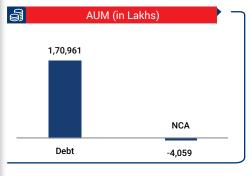
Date of Inception
15 th April 2004
AUM (in Lakhs)
1,66,902.20
41.5740
Eund Manager
Fund Manager Debt : Manoj Bharadwaj
Debt : Manoj Bharadwaj
Debt : Manoj Bharadwaj
Debt : Manoj Bharadwaj Debt : Manoj Bharadwaj Image: State of the state
Debt : Manoj Bharadwaj Debt : Manoj Bharadwaj Image: State of the state

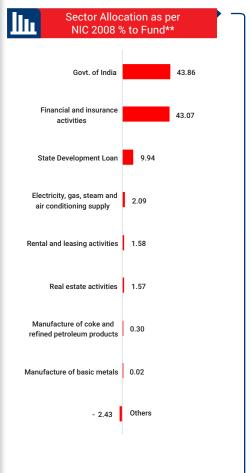
G	Asset Allocation	
	Approved (%)	Actual (%)
Gsec	00 - 75	58
Debt	25 - 100	30
MMI / Others	00 - 40	12

A Performance Meter		
	Dynamic Bond Fund (%)	Benchmark (%)
1 month	-0.6	-1.0
3 months	-0.2	0.0
6 months	-0.5	0.2
1 year	1.4	2.6
2 years	4.2	5.2
3 years	7.5	7.9
4 years	7.9	7.9
5 years	6.9	7.1
6 years	7.3	7.6
7 years	7.4	7.8
10 years	8.2	8.2
Inception	8.2	6.8
	ormance is not of future perfo	

Portfolio	
Holdings	% to Fund
G-Sec	58.11
6.54% GOI - 17.01.2032	10.96
GOI FRB - 22.09.2033	8.77
6.67% GOI - 15.12.2035	5.90
6.95% GOI - 16.12.2061	3.08
6.24% MH SDL - 11.08.2026	3.00
GOI FRB - 07.11.2024	2.16
6.79% GOI - 26.12.2029	2.09
8.54% REC - 15.11.2028	1.94
GOI FRB - 04.10.2028	1.73
6.45% REC - 07.01.2031	1.62
Others	16.87
Corporate Debt	30.23
7.35% Bajaj Finance Ltd - 10.11.2022	2.42
5.78% HDFC - 25.11.2025	1.76
8.55% HDFC - 27.03.2029	1.65
7.05% Embassy Office Parks REIT - 18.10.2026	1.57
8.56% REC - 29.11.2028	1.54
5.65% Bajaj Finance Ltd - 10.05.2024	1.38
7.09% HDB Financial services Ltd - 17.04.2023	1.38
5.10% Sundaram Finance - 01.12.2023	1.35
7.40% Muthoot Finance Ltd - 05.01.2024	1.02
6.99% IRFC - 04.06.2041	0.91
Others	15.23
MMI	14.09
NCA	-2.43









KOTAK DYNAMIC GILT FUND

(ULIF-006-27/06/03-DYGLTFND-107)

🖺 Market Outlook 🔓 Fund Performance 🔓 Contents 🔓 Individual Funds 🔮 Group Funds 🚮 🔇 🔪 🖂



Investment Objective

Aims to preserve your capital and minimize your downside risk, with investment in debt and government instruments.

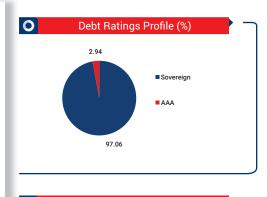
	ate of Inception	• ר
27th June	2003	
	AUM (in Lakhs)	ך 🛑
20,656.42		
₹	NAV	ך 🛑
38.1125		
╨	Fund Manager	ך 🛑
Debt :	Manoj Bharadwaj	
STO B	enchmark Details	
Debt - 100		

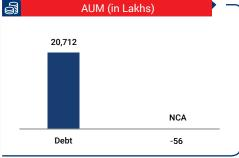
	Modified Durat	ion
Deb	t & Money	
Mar	ket Instruments :	4.31

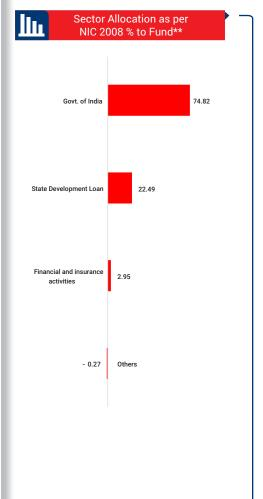
œ	Asset Allocation	
	Approved (%)	Actual (%)
Gsec	80 - 100	96
MMI / Others	00 - 40	4

Performance Meter		
	Dynamic Gilt Fund (%)	Benchmark (%)
1 month	-0.6	-1.0
3 months	-0.2	-0.3
6 months	-0.4	-0.2
1 year	1.1	2.2
2 years	3.3	4.0
3 years	7.0	7.4
4 years	7.8	8.0
5 years	6.8	7.2
6 years	7.3	7.6
7 years	7.4	7.8
10 years	8.2	8.5
Inception	7.4	7.5
Past perfo indicative	ormance is not of future perfo	necessarily

Portfolio	
Holdings	% to Fund
G-Sec	96.35
GOI FRB - 22.09.2033	16.46
6.54% GOI - 17.01.2032	13.18
6.67% GOI - 15.12.2035	8.62
GOI FRB - 04.10.2028	5.44
7.17% GOI - 08.01.2028	4.32
6.24% MH SDL - 11.08.2026	4.00
6.84% GOI - 19.12.2022	3.93
7.08% MP SDL - 09.03.2029	3.76
7.69% GOI - 17.06.2043	3.38
GOI FRB - 07.11.2024	2.67
Others	30.60
MMI	3.92
NCA	-0.27







KOTAK DYNAMIC FLOATING RATE FUND

(ULIF-020-07/12/04-DYFLTRFND-107)

🖺 Market Outlook 🔓 Fund Performance 🔓 Contents 🔓 Individual Funds 🔓 Group Funds 🚮 🔇 🔪 🖂



Investment Objective

Aims to preserve capital and minimize downside risk, with investment in debt and government instruments.

باسل ::::	Date of Inception	• –
07 th Dece	ember 2004	
ě	AUM (in Lakhs)	-
2,302.03		
₹	NAV	ך 🛑
31.9168		
Ж	Fund Manager	ך 🛑
Debt :	Manoj Bharadwaj	
ৰ্ব <u>়</u> ু চ	Benchmark Details	
Debt - 10	0% (CRISIL Liquid)	
	Modified Duration	ר ו

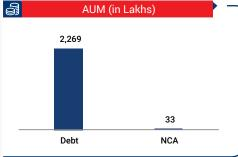
(\mathbf{H})	Modified Dura	tion
Debt	& Money	
Mark	et Instruments :	0.62

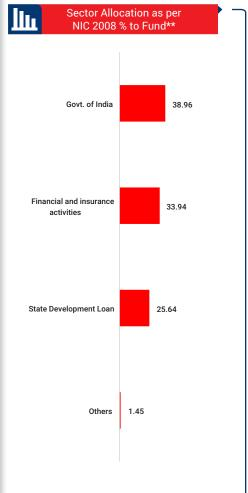
C	Asset Allocation	
	Approved (%)	Actual (%)
Gsec	00 - 75	29
Debt	25 - 100	40
MMI / Others	00 - 40	31

Performance Meter		
	Dynamic Floating Rate Fund (%)	Benchmark (%)
1 month	0.0	0.3
3 months	0.5	0.9
6 months	0.9	1.9
1 year	2.5	3.7
2 years	3.2	3.8
3 years	4.8	4.6
4 years	5.4	5.4
5 years	5.2	5.7
6 years	5.5	5.9
7 years	5.8	6.2
10 years	7.0	7.0
Inception	6.9	6.8
	ormance is not of future perfo	

Portfolio	
Holdings	% to Fund
G-Sec	28.62
9.37% MAH SDL - 04.12.2023	10.77
7.20% MH SDL -09.08.2027	3.04
8.84% PN SDL - 11.06.2024	2.36
8.51% PN SDL - 10.04.2023	2.01
9.65% TN SDL - 12.03.2024	1.69
8.92% RJ SDL - 21.11.2022	1.69
8.85% TN SDL - 17.10.2022	1.60
8.30% Fertilizer Co GOI - 07.12.23	1.49
6.13% GOI - 04.06.2028	0.87
8.68% GJ SDL - 06.02.2023	0.78
Others	2.33
Corporate Debt	40.36
GOI FRB - 07.11.2024	28.21
GOI FRB - 22.09.2033	7.78
HDB Financial services Ltd FBIL MIBOR 3M - 20.10.2022	4.37
MMI	29.58
NCA	1.45







KOTAK GUARANTEED GROWTH FUND

(ULIF-013-27/06/03-GRTGWTFND-107)

🚡 Market Outlook 🔓 Fund Performance 🔓 Contents 🔓 Individual Funds 🔓 Group Funds 🚮 < 🔉 🖂

Holdings

kotak life

Investment Objective

Aims for a high level of capital growth by holding a significant portion in large sized company equities.

% to Fund

10 57

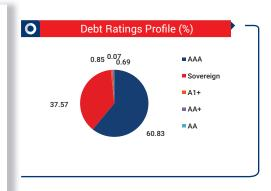
Portfolio

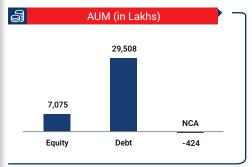
	Date of Incept	ion
27 th June	2003	
₹	AUM (in Lakh	is)
36,159.4	5	
₹	NAV	
68.3535		
<u>ur</u>	Fund Manage	er
Equity :	Rohit Agarwa	
Debt :	Manoj Bharao	dwaj
<u>Б</u>	Benchmark Det	tails
-	0% (BSE 100);	tano
	% (Crisil Compo	site Bond)
	Modified Durat	tion
	lonev	
Debt & N	nstruments :	3.12

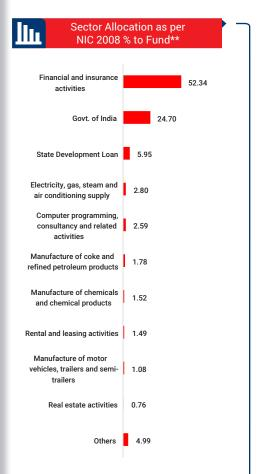
G	Asset Allocation	
	Approved (%)	Actual (%)
Equity	00 - 80	19
Gsec / Debt	20 - 60	59
MMI / Others	00 - 40	22

Performance Meter		
	Guaranteed Growth Fund (%)	Benchmark (%)
1 month	-0.9	-0.9
3 months	-0.6	0.0
6 months	-0.6	-0.4
1 year	5.1	9.0
2 years	6.3	15.9
3 years	0.2	10.9
4 years	1.5	10.1
5 years	2.9	9.7
6 years	5.1	10.5
7 years	5.0	9.6
10 years	7.4	10.4
Inception	10.7	11.1

Equity	19.57
Reliance Industries Ltd	1.64
ICICI Bank Ltd	1.63
Infosys Ltd	1.14
ICICI Prudential Bank ETF Nifty Bank Index	0.81
State Bank of India	0.75
Axis Bank Ltd	0.71
Larsen And Toubro Ltd	0.66
Kotak Banking ETF - Dividend Payout Option	0.64
SBI ETF Nifty Bank	0.62
Tata Consultancy Services Ltd	0.57
Maruti Suzuki India Ltd	0.54
S R F Ltd	0.51
UltraTech Cement Ltd	0.40
HDFC Bank Ltd	0.40
SBI Life Insurance Company Ltd	0.38
Mahindra & Mahindra Ltd	0.37
Bharti Airtel Ltd	0.35
Hindustan Unilever Ltd	0.34
Somany Ceramics Ltd	0.30
Sun Pharmaceuticals Ltd	0.28
Others	6.51
G-Sec	36.11
6.54% GOI - 17.01.2032	4.60
GOI FRB - 22.09.2033	4.01
1.44% INFLATION INDEX GS 2023	3.62
6.67% GOI - 15.12.2035	2.41
6.95% GOI - 16.12.2061	1.84
6.85% NABARD - 21.03.2031	1.65
8.54% REC - 15.11.2028	1.50
7.88% GOI - 19.03.2030	1.39
6.24% MH SDL - 11.08.2026	1.23
5.74% GOI - 15.11.2026	1.23
Others	12.62
Corporate Debt	22.59
8.56% REC - 29.11.2028	1.65
8.55% HDFC - 27.03.2029	1.52
7.85% PFC - 03.04.2028	1.06
5.65% Bajaj Finance Ltd - 10.05.2024	0.82
7.05% Embassy Office Parks REIT - 18.10.2026	0.76
7.25% HDFC - 17.06.2030	0.70
5.78% HDFC - 25.11.2025	0.68
7.50% Sundaram Finance - 07.11.2022	0.67
5.10% Sundaram Finance - 01.12.2023	0.61
10.08% IOT Utkal Energy Services Limited - 20.03.2025	0.59
Others	13.54
MMI	22.91







**NIC 2008 - Industrial sector as defined under National Industrial Classification 2008.

indicative of future performance

KOTAK GUARANTEED BALANCED FUND

(ULIF-010-27/06/03-GRTBALFND-107)

📱 Market Outlook 📲 Fund Performance 🖺 Contents 📲 Individual Funds 🗳 Group Funds 🚮 🔇 🔪 🖂

kotak life

Investment Objective

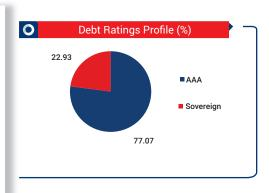
Aims for moderate growth by holding a diversified mix of equities and fixed interest instruments.

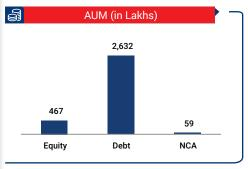
	Date of Inception
27 th Jun	e 2003
7	
₹.	AUM (in Lakhs)
3,157.16	
₹	NAV
61.9478	
R.	Fund Manager
Equity :	Rohit Agarwal
Debt :	Manoj Bharadwaj
ie i	Benchmark Details
	30% (BSE 100);
)% (Crisil Composite Bond)
Ð	Modified Duration
Debt & N	loney
	nstruments : 2.98

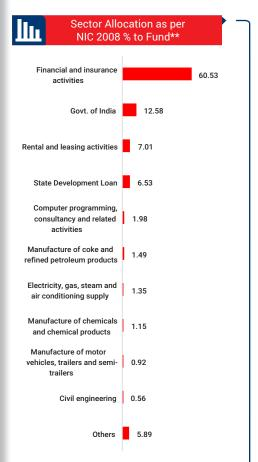
œ	Asset Allocation		
	Approved (%)	Actual (%)	
Equity	00 - 60	15	
Gsec / Debt	20 - 70	67	
MMI / Others	00 - 40	18	

Performance Meter		
	Guaranteed Balanced Fund (%)	Benchmark (%)
1 month	-0.9	-0.9
3 months	-0.4	0.0
6 months	-0.3	-0.2
1 year	4.7	7.4
2 years	6.3	13.2
3 years	1.8	10.2
4 years	3.0	9.6
5 years	3.9	9.1
6 years	5.8	9.8
7 years	5.7	9.2
10 years	7.7	9.9
Inception	10.2	10.1
	ormance is not of future perfo	

Portfolio	
	W to Fund
Holdings	% to Fund
	14.79
ICICI Bank Ltd	1.17
Reliance Industries Ltd	1.17
Infosys Ltd	0.97
ICICI Prudential Bank ETF Nifty Bank Index	0.65
Larsen And Toubro Ltd	0.53
Axis Bank Ltd	0.52
SBI ETF Nifty Bank	0.48
Kotak Banking ETF - Dividend Payout Option	0.43
Tata Consultancy Services Ltd	0.43
State Bank of India	0.43
Maruti Suzuki India Ltd	0.43
S R F Ltd	0.40
Mahindra & Mahindra Ltd	0.32
UltraTech Cement Ltd	0.31
HDFC Bank Ltd	0.30
SBI Life Insurance Company Ltd	0.29
Hindustan Unilever Ltd	0.26
Bajaj Finance Ltd	0.26
Bharti Airtel Ltd	0.25
Jindal Steel and Power Ltd	0.22
Others	4.97
G-Sec	29.94
8.54% REC - 15.11.2028	3.43
GOI FRB - 22.09.2033	3.37
1.44% INFLATION INDEX GS 2023	1.85
8.24% NABARD - 22.03.2029	1.68
7.69% GOI - 17.06.2043	1.65
7.43% NABARD - 31.01.2030	1.61
6.45% REC - 07.01.2031	1.51
6.67% GOI - 17.12.2050	1.01
7.65% RJ SDL - 29.11.2027	0.84
6.54% GOI - 17.01.2032	0.70
Others	12.27
Corporate Debt	37.27
7.25% HDFC - 17.06.2030	2.76
8.56% REC - 29.11.2028	2.40
8.55% HDFC - 27.03.2029	2.35
7.85% PFC - 03.04.2028	1.97
10.08% IOT Utkal Energy Services Limited - 20.03.2023	1.72
7.09% HDB Financial services Ltd - 17.04.2023	1.62
10.08% IOT Utkal Energy Services Limited - 20.03.2024	1.61
7.35% Bajaj Finance Ltd - 10.11.2022	1.60
10.08% IOT Utkal Energy Services Limited - 20.03.2026	1.47
10.08% IOT Utkal Energy Services Limited - 20.03.2025	1.30
Others	18.47
MMI	16.15
NCA	1.85







PENSION CLASSIC OPPORTUNITIES FUND

(ULIF-042-07/01/10-PNCLAOPFND-107)

🖞 Market Outlook 🔓 Fund Performance 🔓 Contents 🗳 Individual Funds 🗳 Group Funds 🚮 🗶 🔪 🖂



Investment Objective

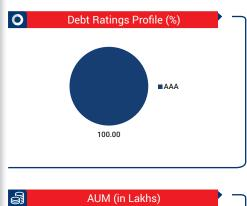
Aims to maximize opportunity for long term capital growth by holding significant portions in a diversified and flexible mix of large/medium sized stocks.

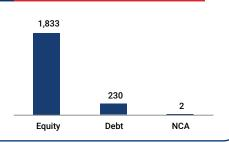
🛗 D	ate of Inception	
07 th Janua	ary 2010	
۷ 🔊	AUM (in Lakhs)	- •
2,064.87		
₹	NAV	
40.9751		
<u>111</u>	Fund Manager	- •
	i ana manager	
Equity :	Hemant Kanawa	
Equity : Debt :	Hemant Kanawa Manoj Bharadwa	aj
Equity : Debt :	Hemant Kanawa Manoj Bharadwa enchmark Detail	aj
Equity : Debt :	Hemant Kanawa Manoj Bharadwa	aj
Equity : Debt :	Hemant Kanawa Manoj Bharadwa enchmark Detail	aj
Equity : Debt : Equity - 10	Hemant Kanawa Manoj Bharadwa enchmark Detail	s –

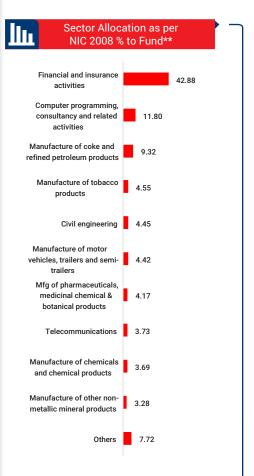
C	Asset Allocation	
	Approved (%)	Actual (%)
Equity	75 - 100	89
Gsec / Debt	00 - 25	0
MMI / Others	00 - 25	11

	Performance	Meter
	Pension Classic Opportunities Fund (%)	Benchmark (%)
1 month	-1.1	-0.7
3 months	-1.5	-0.4
6 months	-2.6	-2.0
1 year	12.5	18.8
2 years	25.9	34.5
3 years	11.5	15.0
4 years	9.1	12.2
5 years	9.7	12.9
6 years	12.3	14.5
7 years	10.5	11.8
10 years	13.8	13.4
Inception	12.1	10.4
	ormance is not of future perfo	

💼 Portfolio	
Holdings	% to Fund
Equity	88.77
Reliance Industries Ltd	8.83
ICICI Bank Ltd	7.07
Infosys Ltd	6.29
Tata Consultancy Services Ltd	5.51
HDFC Bank Ltd	5.17
SBI ETF Nifty Bank	5.09
I T C Ltd	4.55
Larsen And Toubro Ltd	4.45
Hindustan Unilever Ltd	3.69
Bharti Airtel Ltd	3.61
Housing Development Finance Corp. Ltd	3.53
ICICI Prudential Bank ETF Nifty Bank Index	3.04
Bajaj Finance Ltd	2.55
Kotak Banking ETF - Dividend Payout Option	2.51
Maruti Suzuki India Ltd	2.45
Titan Industries Ltd	2.03
Mahindra & Mahindra Ltd	1.97
UltraTech Cement Ltd	1.91
Axis Bank Ltd	1.88
Sun Pharmaceuticals Ltd	1.71
Others	10.94
Corporate Debt	0.01
5.50% Britannia Industries Ltd - 03.06.2024	0.01
MMI	11.14
NCA	0.08







KOTAK PENSION OPPORTUNITIES FUND

(ULIF-032-17/07/09-PNOPPFND-107)

🍟 Market Outlook 🔓 Fund Performance 🔓 Contents 🗳 Individual Funds 🗳 Group Funds 🚮 🔇 🔪 🖂

kotak life

Investment Objective

Aims to maximize opportunity for long term capital growth by holding significant portions in a diversified and flexible mix of large/medium sized stocks

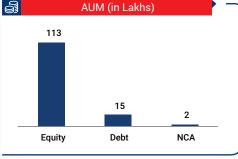
-1-1		
	Date of Incept	tion
17 th July	2009	
₹	AUM (in Lak	าร)
129.96		
₹	NAV	-
39.6812		
<u>ur</u>	Fund Manag	er -
Equity :	Hemant Kan	awala
	, and the second se	awala
Equity : Debt :	Hemant Kana Manoj Bhara	awala dwaj
Equity : Debt :	Hemant Kan	awala dwaj
Equity : Debt :	Hemant Kana Manoj Bhara	awala dwaj
Equity : Debt :	Hemant Kana Manoj Bhara Senchmark De	awala dwaj
Equity : Debt : Equity - 1	Hemant Kana Manoj Bhara Senchmark De 00% (BSE 200)	awala dwaj etails
Equity : Debt : Equity - 1	Hemant Kana Manoj Bhara Senchmark De 00% (BSE 200) Modified Dura	awala dwaj etails


C	Asset Allocation	
	Approved (%)	Actual (%)
Equity	75 - 100	87
Gsec / Debt	00 - 25	0
MMI / Others	00 - 25	13

A F	Performance Meter		
	Pension Opportunities Fund (%)	Benchmark (%)	
1 month	-1.6	-0.7	
3 months	-3.0	-0.4	
6 months	-3.8	-2.0	
1 year	12.3	18.8	
2 years	25.0	34.5	
3 years	11.7	15.0	
4 years	9.0	12.2	
5 years	9.5	12.9	
6 years	11.9	14.5	
7 years	10.1	11.8	
10 years	13.2	13.4	
Inception	11.4	11.6	
Past performance is not necessarily indicative of future performance			

Portfolio	
Holdings	% to Fund
Equity	86.63
Reliance Industries Ltd	8.61
ICICI Bank Ltd	6.19
Infosys Ltd	5.92
SBI ETF Nifty Bank	4.99
HDFC Bank Ltd	4.73
Larsen And Toubro Ltd	3.99
Tata Consultancy Services Ltd	3.74
Housing Development Finance Corp. Ltd	3.69
Bharti Airtel Ltd	3.46
Hindustan Unilever Ltd	3.40
Asian Paints Ltd	2.72
Maruti Suzuki India Ltd	2.61
Mahindra & Mahindra Ltd	2.34
Bajaj Finance Ltd	2.16
Axis Bank Ltd	2.10
State Bank of India	2.06
UltraTech Cement Ltd	1.99
Titan Industries Ltd	1.97
ICICI Prudential Bank ETF Nifty Bank Index	1.96
Hindalco Industries Ltd	1.88
Others	16.13
Corporate Debt	0.01
5.50% Britannia Industries Ltd - 03.06.2024	0.01
MMI	11.54
NCA	1.82







PENSION FRONTLINE EQUITY FUND

(ULIF-044-11/01/10-PNFRLEQFND-107)

🚡 Market Outlook 🔓 Fund Performance 🔓 Contents 🔓 Individual Funds 🔓 Group Funds 🚮 🔍 🔪 🖂

kotak life

Investment Objective

Aims for a high level of capital growth by holding a significant portion in large sized company equities.

	Date of Inception	ר 🚺
11 th Janu	ary 2010	
X		_
₹	AUM (in Lakhs)	– (
635.37		J
₹	NAV	ר 🚺
40.6478		_
Ж	Fund Manager	ר 🚺
Equity :	Hemant Kanawala	
Debt :	Manoj Bharadwaj	
₽ B	enchmark Details	ר 🖊
Fauity - 1	00% (BSE 100)	
		_
Θ	Modified Duration	ך 🗖
Deht & M	opov	

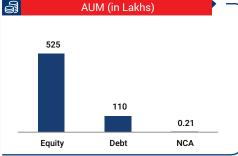
Market Instruments :	0.01

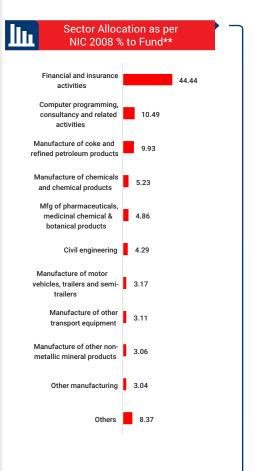
Asset Allocation			
	Approved (%)	Actual (%)	
Equity	60 - 100	83	
Gsec / Debt	00 - 40	0	
MMI / Others	00 - 40	17	

Performance Meter		
	Pension Frontline Equity Fund (%)	Benchmark (%)
1 month	-1.3	-0.8
3 months	-1.4	-0.2
6 months	-1.9	-1.9
1 year	14.7	18.5
2 years	28.8	32.9
3 years	13.0	14.0
4 years	10.8	12.0
5 years	11.3	12.7
6 years	13.2	14.1
7 years	11.5	11.3
10 years	13.9	12.8
Inception	12.1	10.0
Past performance is not necessarily indicative of future performance		

Portfolio	
Holdings	% to Fund
Equity	82.65
Reliance Industries Ltd	8.18
ICICI Bank Ltd	5.86
Infosys Ltd	5.68
Larsen And Toubro Ltd	4.29
SBI ETF Nifty Bank	4.06
HDFC Bank Ltd	4.02
Tata Consultancy Services Ltd	3.59
Axis Bank Ltd	3.36
Titan Industries Ltd	3.04
Hindustan Unilever Ltd	2.75
Bharti Airtel Ltd	2.72
I T C Ltd	2.70
Bajaj Finance Ltd	2.56
Asian Paints Ltd	2.49
Hindalco Industries Ltd	2.01
ICICI Prudential Bank ETF Nifty Bank Index	1.92
Cipla Ltd	1.89
Kotak Banking ETF - Dividend Payout Option	1.89
Sun Pharmaceuticals Ltd	1.86
Eicher Motors Ltd	1.86
Others	15.91
Corporate Debt	0.01
5.50% Britannia Industries Ltd - 03.06.2024	0.01
MMI	17.31
NCA	0.03







PENSION GUARANTEE FUND

(ULIF-038-21/12/09-PNGRTFND-107)

🔓 Market Outlook 🔓 Fund Performance 🔓 Contents 🔓 Individual Funds 🔓 Group Funds 🚮 🔇 🔪 🖂

Holdings

Investment Objective

Aims to provide stable, long-term inflation beating growth over medium to long-term and defend capital against short-term capital shocks

% to Fund

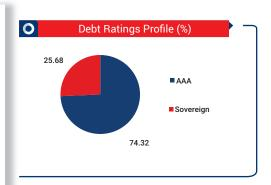
*	Date of Ince	ption 🕨 –
21 st Dec	ember 2009	
₹	AUM (in La	khs)
2,011.78	8	
7	N1A)/	-
1	NAV	
24.4242	2	
Ж.	Fund Mana	iger
Equity : Debt :		
Debt	Manoj Bha	rauwaj
410	Benchmark [Details -
Equity -	37.5% (Nifty);	
Debt - 6	2.5% (Crisil Co	mposite Bond)
	Modified Du	ration
Debt & I Market	Money Instruments :	1.53
market	instruments .	1.00
(B)	Asset Alloc	ation -
	Approved (%)	

\smile		
	Approved (%)	Actual (%)
Equity	00 - 75	40
Gsec / Debt	00 - 100	31
MMI / Others	00 - 100	29

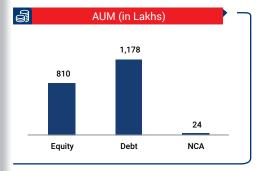
Performance Meter		
	Pension Guarantee Fund (%)	Benchmark (%)
1 month	-1.0	-1.3
3 months	-0.9	-0.4
6 months	-1.7	-0.9
1 year	9.8	8.1
2 years	15.8	14.9
3 years	8.3	10.5
4 years	8.1	10.1
5 years	8.3	9.7
6 years	9.0	10.3
7 years	7.8	9.4
10 years	8.5	10.2
Inception	7.5	9.2


Holulitys	% to Fun
Equity	40.27
Reliance Industries Ltd	3.72
Infosys Ltd	2.84
HDFC Bank Ltd	2.45
ICICI Bank Ltd	2.09
Tata Consultancy Services Ltd	1.82
I T C Ltd	1.64
Housing Development Finance Co	rp. Ltd 1.63
Larsen And Toubro Ltd	1.55
Hindustan Unilever Ltd	1.45
Bharti Airtel Ltd	1.41
Asian Paints Ltd	1.06
Maruti Suzuki India Ltd	0.90
Sun Pharmaceuticals Ltd	0.88
Axis Bank Ltd	0.78
Mahindra & Mahindra Ltd	0.78
State Bank of India	0.77
Bajaj Finance Ltd	0.72
Power Grid Corporation of India Lt	d 0.68
UltraTech Cement Ltd	0.67
National Thermal Power Corporati	on Ltd 0.65
Others	11.78
G-Sec	17.10
1.44% INFLATION INDEX GS 2023	6.16
9.72% PN SDL - 28.08.2023	0.66
8.90% KA SDL - 19.12.2022	0.56
8.09% REC - 21.03.2028	0.53
8.06% REC - 27.03.2028	0.52
7.60% PFC - 20.02.2027	0.51
7.10% PFC - 11.01.2027	0.50
8.30% Fertilizer Co GOI - 07.12.23	0.49
8.13% GOI - 22.06.2045	0.43
6.67% GOI - 17.12.2050	0.31
Others	6.43
Corporate Debt	13.38
8.57% REC - 21.12.2024	1.05
7.70% REC - 10.12.2027	1.03
8.83% EXIM- 09.01.2023	1.02
7.83% LIC Housing Finance - 25.09	2026 P
26.11.2020	1.01
6.73% IRFC - 06.07.2035	0.93
8.95% PFC - 10.10.2028	0.54
9.09% IRFC - 29.03.2026	0.54
8.63% REC - 25.08.2028	0.54
9.34% REC - 25.08.2024	0.53
8.50% LIC Housing Finance - 29.08	
Others	5.67
MMI	28.08
NCA	1.17

Portfolio



kotak life





**NIC 2008 - Industrial sector as defined under National Industrial Classification 2008.

indicative of future performance

KOTAK PENSION GROWTH FUND

(ULIF-030-07/01/09-PNGWTFND-107)

🚡 Market Outlook 🔓 Fund Performance 🔓 Contents 🔓 Individual Funds 🔓 Group Funds 🚮 < 🔉 🖂

kotak life

Investment Objective

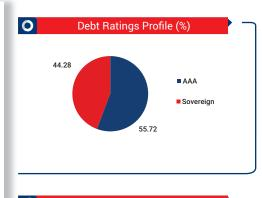
Aims for a high level of capital growth by holding a significant portion in large sized company equities.

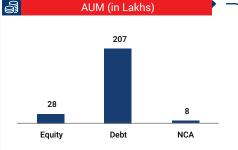
	Date of Inception	
	Jary 2009	
Ă	AUM (in Lakhs	
242.86		
₹	NAV	
28.1080		
<u>u</u>		
Equity : Debt :	Fund Manager Hemant Kanav Manoj Bharado	vala
JO E	Benchmark Deta	ails
	10% (DCE 100).	
Equity - 4 Debt - 60	% (Crisil Compos	ite Bond)
Debt - 60	· · · · · ·	

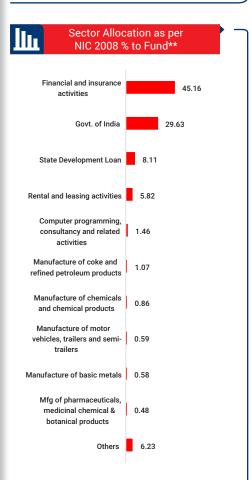
G	Asset Allocation		
	Approved (%)	Actual (%)	
Equity	00 - 80	12	
Gsec / Debt	20 - 60	52	
MMI / Others	00 - 40	36	

Performance Meter		
	Pension Growth Fund (%)	Benchmark (%)
1 month	-0.7	-0.9
3 months	0.0	0.0
6 months	0.4	-0.4
1 year	3.9	9.0
2 years	4.4	15.9
3 years	-1.0	10.9
4 years	0.8	10.1
5 years	2.3	9.7
6 years	4.5	10.5
7 years	4.5	9.6
10 years	7.1	10.4
Inception	8.1	10.8
Past performance is not necessarily indicative of future performance		

Portfolio	
Holdings	% to Fund
Equity	11.37
Reliance Industries Ltd	0.97
Infosys Ltd	0.70
SBI ETF Nifty Bank	0.53
Housing Development Finance Corp. Ltd	0.52
I T C Ltd	0.47
HDFC Bank Ltd	0.46
Tata Consultancy Services Ltd	0.44
ICICI Bank Ltd	0.43
Larsen And Toubro Ltd	0.42
Hindustan Unilever Ltd	0.38
ICICI Prudential Bank ETF Nifty Bank Index	0.38
Bharti Airtel Ltd	0.37
Asian Paints Ltd	0.27
Kotak Banking ETF - Dividend Payout Option	0.27
Sun Pharmaceuticals Ltd	0.26
State Bank of India	0.25
Axis Bank Ltd	0.24
Oil & Natural Gas Corporation Ltd	0.22
Maruti Suzuki India Ltd	0.22
Mahindra & Mahindra Ltd	0.22
Others	3.38
G-Sec	37.74
6.79% GOI - 15.05.2027	16.44
1.44% INFLATION INDEX GS 2023	8.75
8.30% Fertilizer Co GOI - 07.12.23	0.82
9.72% PN SDL - 28.08.2023	0.60
9.39% GJ SDL - 20.11.2023	0.54
8.13% GOI - 22.06.2045	0.46
8.72% TN SDL -19.09.2026	0.43
9.69% PN SDL - 12.02.2024	0.39
6.65% Fertilizer Co GOI - 29.01.23	0.39
8.44% RJ SDL - 27.06.2028	0.35
Others	8.57
Corporate Debt	14.55
9.39% LIC Housing Finance - 23.08.2024 - P - 26.08.15	4.39
8.57% REC - 21.12.2024	4.34
10.08% IOT Utkal Energy Services Limited - 20.03.2025	4.00
10.08% IOT Utkal Energy Services Limited - 20.03.2027	1.83
MMI	32.93
NCA	3.40







KOTAK PENSION FLOOR FUND

(ULIF-031-13/07/09-PNFLRFND-107)

🚡 Market Outlook 🔓 Fund Performance 🔓 Contents 🔓 Individual Funds 🔓 Group Funds 🚮 🔇 🔪 🖂

Investment Objective

Aims to provide stable, long-term inflation beating growth over medium to long-term and defend capital against short-term capital shocks.

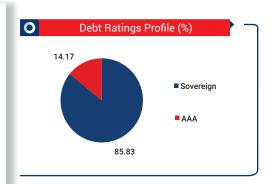
	Date of Inception	
13 th July	2009	
₹	AUM (in Lakhs)	
221.25		
₹	NAV	
20.5919		
<u></u>	Fund Manager	
Equity : Debt :	Hemant Kanawala Manoj Bharadwaj	à
	Benchmark Details	
	37.5% (Nifty); 2.5% (Crisil Composite	e Bond)
÷)	Modified Duration	
Debt & M Market I	loney nstruments :	2.52

Asset Allocation			
	Approved (%)	Actual (%)	
Equity	00 - 75	15	
Gsec / Debt	00 - 100	80	
MMI / Others	00 - 40	5	

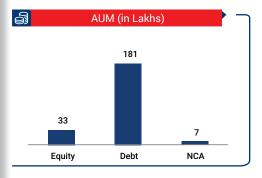
F F	Performance Meter	
	Pension Floor Fund (%)	Benchmark (%)
1 month	-1.0	-1.3
3 months	0.9	-0.4
6 months	1.6	-0.9
1 year	6.6	8.1
2 years	6.2	14.9
3 years	2.8	10.5
4 years	3.7	10.1
5 years	4.2	9.7
6 years	5.8	10.3
7 years	5.3	9.4
10 years	6.5	10.2
Inception	5.8	9.7


Past performance is not necessarily indicative of future performance

Portfolio	
Holdings	% to Fund
Equity	14.97
Reliance Industries Ltd	1.27
Infosys Ltd	0.99
SBI ETF Nifty Bank	0.70
Tata Consultancy Services Ltd	0.64
I T C Ltd	0.63
Housing Development Finance Corp. Ltd	0.62
ICICI Bank Ltd	0.62
HDFC Bank Ltd	0.61
Larsen And Toubro Ltd	0.57
Hindustan Unilever Ltd	0.51
ICICI Prudential Bank ETF Nifty Bank Index	0.50
Bharti Airtel Ltd	0.48
Asian Paints Ltd	0.37
Sun Pharmaceuticals Ltd	0.34
State Bank of India	0.33
Axis Bank Ltd	0.32
Oil & Natural Gas Corporation Ltd	0.30
Hindalco Industries Ltd	0.28
Maruti Suzuki India Ltd	0.28
Bajaj Finance Ltd	0.27
Others	4.33
G-Sec	70.23
1.44% INFLATION INDEX GS 2023	36.24
8.13% GOI - 22.06.2045	1.35
8.72% TN SDL -19.09.2026	1.23
9.50% MAH SDL - 18.12.2023	1.18
6.65% Fertilizer Co GOI - 29.01.23	1.12
8.44% RJ SDL - 27.06.2028	1.01
7.40% GOI 2035 - 09.09.35	1.00
9.29% PN SDL - 09.10.2023	0.96
8.17% GOI - 01.12.2044	0.92
9.87% PN SDL - 14.08.2023	0.89
Others	24.34
Corporate Debt	9.33
7.49% IRFC - 30.05.2027	4.62
7.83% LIC Housing Finance - 25.09.2026 P 26.11.2020	4.57
8.49% NTPC - 25.03.2025	0.14
MMI	2.26
NCA	3.21



kotak life





PENSION FLOOR FUND II

(ULIF-043-08/01/10-PNFLRKFND2-107)

🚡 Market Outlook 🔓 Fund Performance 🖺 Contents 🔓 Individual Funds 🔓 Group Funds 🚮 🔍 🔪 🖂

Investment Objective

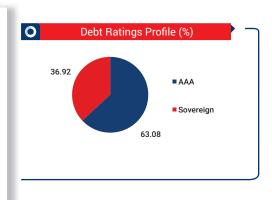
Aims to provide stable, long-term inflation beating growth over medium to long-term and defend capital against short-term capital shocks.

	Date of Inception	on 🕨 -
08 th Jani	uary 2010	
Č	AUM (in Lakhs	;) -
862.72		
₹	NAV	-
20.6381		
<u>41</u>	Fund Manage	r 🔁 -
Equity : Debt :	Hemant Kanav Manoj Bharady	
िति	Benchmark Deta	ails
	37.5% (Nifty); 2.5% (Crisil Compo	osite Bond)
	Modified Durati	on
Debt & N Market I	loney nstruments :	2.15
(-)	Asset Allocatio	on 🕨 -

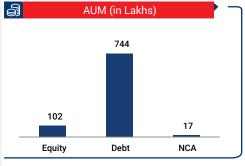
œ	Asset Allocation	
	Approved (%)	Actual (%)
Equity	00 - 75	12
Gsec / Debt	00 - 100	68
MMI / Others	00 - 40	20


Performance Meter		
	Pension Floor Fund II (%)	Benchmark (%)
1 month	-0.7	-1.3
3 months	0.4	-0.4
6 months	0.9	-0.9
1 year	5.4	8.1
2 years	6.5	14.9
3 years	2.6	10.5
4 years	3.6	10.1
5 years	4.3	9.7
6 years	5.9	10.3
7 years	5.4	9.4
10 years	6.7	10.2
Inception	6.1	9.0
Past performance is not necessarily indicative of future performance		

🗐 Portfolio	
Holdings	% to Fund
Equity	11.78
Reliance Industries Ltd	0.94
Infosys Ltd	0.73
ICICI Bank Ltd	0.60
Housing Development Finance Corp. Ltd	0.52
SBI ETF Nifty Bank	0.51
Tata Consultancy Services Ltd	0.48
I T C Ltd	0.46
Larsen And Toubro Ltd	0.42
HDFC Bank Ltd	0.40
Hindustan Unilever Ltd	0.38
ICICI Prudential Bank ETF Nifty Bank Index	0.37
Bharti Airtel Ltd	0.36
Kotak Banking ETF - Dividend Payout Option	0.29
Asian Paints Ltd	0.28
Sun Pharmaceuticals Ltd	0.26
State Bank of India	0.25
Axis Bank Ltd	0.23
Maruti Suzuki India Ltd	0.23
Bajaj Finance Ltd	0.23
Oil & Natural Gas Corporation Ltd	0.22
Others	3.63
G-Sec	36.66
1.44% INFLATION INDEX GS 2023	15.84
9.72% PN SDL - 28.08.2023	1.48
8.09% REC - 21.03.2028	1.23
8.06% REC - 27.03.2028	1.21
7.60% PFC - 20.02.2027	1.20
7.10% PFC - 11.01.2027	1.18
8.30% Fertilizer Co GOI - 07.12.23	0.98
8.58% GJ SDL - 23.01.2023	0.50
8.72% TN SDL -19.09.2026	0.49
9.50% MAH SDL - 18.12.2023	0.46
Others	12.03
Corporate Debt	31.65
7.85% PFC - 03.04.2028	3.61
7.35% Bajaj Finance Ltd - 10.11.2022	3.52
8.57% REC - 21.12.2024	2.44
8.83% EXIM- 09.01.2023	2.44
6.73% IRFC - 06.07.2035	2.37
9.30% PGC - 28.06.2024	1.56
9.25% PGC - 26.12.2023	1.50
9.25% PGC - 29.12.2023 9.09% IRFC - 29.03.2026	1.55
9.34% REC - 25.08.2024	1.25
8.50% LIC Housing Finance - 29.08.2025 Others	1.21
	10.73
MMI NCA	17.96



kotak life





KOTAK PENSION BALANCED FUND

(ULIF-011-27/06/03-PNBALFND-107)

📱 Market Outlook 🔓 Fund Performance 🗳 Contents 🗳 Individual Funds 🗳 Group Funds 🚮 🔇 🔪 🖂

kotak life

Investment Objective

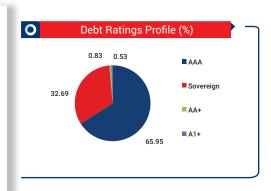
Aims for moderate growth by holding a diversified mix of equities and fixed interest instruments.

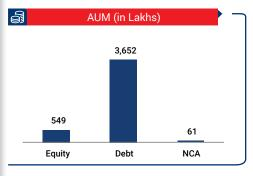
	Date of Inception	
27 th June	2003	
5	AUM (in Lakhs)	
4,263.32		
F	NAV	
61.3601		
<u>R</u>	Fund Manager	
Equity : Debt :	Hemant Kanawala Manoj Bharadwaj	
iz r) an abus auls Dataile	
	Benchmark Details	
	0% (BSE 100); % (Crisil Composite B	ond)
	Modified Duration	
Debt & M Market Ir		.03

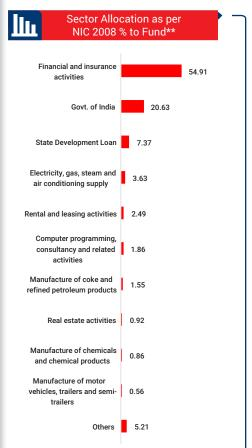
C	Asset Allocation		
	Approved (%)	Actual (%)	
Equity	00 - 60	13	
Gsec / Debt	20 - 70	66	
MMI / Others	00 - 40	21	

Performance Meter		
	Pension Balanced Fund (%)	Benchmark (%)
1 month	-0.7	-0.9
3 months	-0.2	0.0
6 months	-0.3	-0.2
1 year	3.4	7.4
2 years	5.2	13.2
3 years	1.1	10.2
4 years	2.4	9.6
5 years	3.4	9.1
6 years	5.3	9.8
7 years	5.3	9.2
10 years	7.4	9.9
Inception	10.1	10.1
Past performance is not necessarily indicative of future performance		

Portfolio	
Holdings	% to Fund
Equity	12.89
Reliance Industries Ltd	1.22
Infosys Ltd	0.90
ICICI Bank Ltd	0.67
SBI ETF Nifty Bank	0.58
Tata Consultancy Services Ltd	0.57
HDFC Bank Ltd	0.54
Housing Development Finance Corp. Ltd	0.54
ICICI Prudential Bank ETF Nifty Bank Index	0.51
I T C Ltd	0.45
Larsen And Toubro Ltd	0.44
Kotak Banking ETF - Dividend Payout Option	0.39
Hindustan Unilever Ltd	0.38
Bharti Airtel Ltd	0.37
Asian Paints Ltd	0.28
Sun Pharmaceuticals Ltd	0.24
Maruti Suzuki India Ltd	0.23
Axis Bank Ltd	0.22
Bajaj Finance Ltd	0.22
State Bank of India	0.21
Mahindra & Mahindra Ltd	0.20
Others	3.75
G-Sec	34.70
GOI FRB - 22.09.2033	5.21
6.67% GOI - 15.12.2035	3.43
6.54% GOI - 17.01.2032	2.39
8.54% REC - 15.11.2028	2.29
6.95% GOI - 16.12.2061	1.61
6.24% MH SDL - 11.08.2026	1.46
6.45% REC - 07.01.2031	1.12
7.10% PFC - 11.01.2027	0.95
7.05% AP SDL 01.09.2035	0.92
GOI FRB - 07.11.2024	0.85
Others	14.46
Corporate Debt	31.30
8.56% REC - 29.11.2028	1.78
8.55% HDFC - 27.03.2029	1.74
7.25% HDFC - 17.06.2030	1.59
9.39% LIC Housing Finance - 23.08.2024 - P - 26.08.15	1.00
7.85% PFC - 03.04.2028	0.97
7.35% Bajaj Finance Ltd - 10.11.2022	0.95
10.08% IOT Utkal Energy Services Limited - 20.03.2025	0.94
7.05% Embassy Office Parks REIT - 18.10.2026	0.92
10.08% IOT Utkal Energy Services Limited - 20.03.2027	0.81
8.57% REC - 21.12.2024	0.74
Others	19.86
	19.68
MMI	







PENSION BALANCED FUND II

(ULIF-046-24/01/10-PNBALFND2-107)

🚡 Market Outlook 🔓 Fund Performance 🔓 Contents 🔓 Individual Funds 🔓 Group Funds 🚮 < 🔉 🖂

Investment Objective

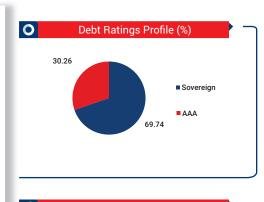
Aims for moderate growth by holding a diversified mix of equities and fixed interest instruments.

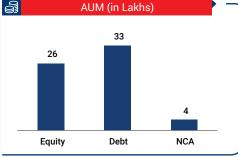
	Date of Inception
24 th Janu	ary 2010
₹	AUM (in Lakhs)
63.27	
₹	NAV
30.5622	
<u>R</u>	Fund Manager
Equity : Debt :	Hemant Kanawala Manoj Bharadwaj
îA D	enchmark Details
	0% (BSE 100); % (Crisil Composite Bond)
1	Modified Duration
Debt & M Market Ir	oney ostruments : 1.47


G	Asset Allocation		
	Approved (%)	Actual (%)	
Equity	30 - 60	41	
Gsec / Debt	20 - 70	37	
MMI / Others	00 - 40	22	

A F	Performance Meter		
	Pension Balanced Fund II (%)	Benchmark (%)	
1 month	-1.2	-0.9	
3 months	0.0	0.0	
6 months	0.2	-0.8	
1 year	7.9	12.2	
2 years	15.7	21.5	
3 years	9.1	12.2	
4 years	8.3	10.9	
5 years	8.4	10.9	
6 years	9.8	11.8	
7 years	9.0	10.3	
10 years	10.9	11.3	
Inception	9.5	9.7	
Past performance is not necessarily indicative of future performance			

Portfolio	
Holdings	% to Fund
Equity	41.40
Reliance Industries Ltd	3.84
ICICI Bank Ltd	2.67
Infosys Ltd	2.58
SBI ETF Nifty Bank	2.30
HDFC Bank Ltd	2.14
I T C Ltd	2.01
Kotak Banking ETF - Dividend Payout Option	1.98
Tata Consultancy Services Ltd	1.91
Larsen And Toubro Ltd	1.74
Titan Industries Ltd	1.48
Bharti Airtel Ltd	1.39
Axis Bank Ltd	1.38
Asian Paints Ltd	1.23
UltraTech Cement Ltd	1.15
Hindalco Industries Ltd	1.05
ICICI Prudential Bank ETF Nifty Bank Index	0.86
Maruti Suzuki India Ltd	0.85
Bajaj Finance Ltd	0.84
Dr Reddys Laboratories Ltd	0.78
Cipla Ltd	0.78
Others	8.45
G-Sec	36.43
5.63% GOI - 12.04.2026	13.80
8.15% GOI FCI Bonds - 16.10.22	8.01
1.44% INFLATION INDEX GS 2023	6.23
8.30% Fertilizer Co GOI - 07.12.23	0.59
9.72% PN SDL - 28.08.2023	0.35
9.39% GJ SDL - 20.11.2023	0.33
8.72% TN SDL -19.09.2026	0.29
6.65% Fertilizer Co GOI - 29.01.23	0.27
8.84% PN SDL - 11.06.2024	0.27
9.69% PN SDL - 12.02.2024	0.25
Others	6.03
Corporate Debt	0.01
5.50% Britannia Industries Ltd - 03.06.2024	0.01
MMI	15.80
NCA	6.36







KOTAK PENSION BOND FUND

(ULIF-017-15/04/04-PNBNDFND-107)

🖫 Market Outlook 🔓 Fund Performance 📲 Contents 🕞 Individual Funds 🕞 Group Funds 🚮 🔇 🔪 🖂

MMI

NCA

kotak life

Investment Objective

Aims to preserve capital and minimize downside risk, with investment in debt and government instruments.

🛗 Date of Inception
15th April 2004
AUM (in Lakhs)
714.23
₹ NAV
42.2137
😃 Fund Manager
Debt : Manoj Bharadwaj
🔁 Benchmark Details
Equity - 0% (NA);
Debt - 100% (Crisil Composite Bond)
Debt - 100% (Crisil Composite Bond) Modified Duration Debt & Money

C	Asset Allocation	
	Approved (%)	Actual (%)
Gsec	00 - 75	46
Debt	25 - 100	46
MMI / Others	00 - 40	8

Performance Meter		
	Pension Bond Fund (%)	Benchmark (%)
1 month	-0.9	-1.0
3 months	-0.1	0.0
6 months	0.4	0.2
1 year	3.0	2.6
2 years	4.8	5.2
3 years	7.9	7.9
4 years	8.2	7.9
5 years	7.1	7.1
6 years	7.5	7.6
7 years	7.6	7.8
10 years	8.3	8.2
Inception	8.3	6.8

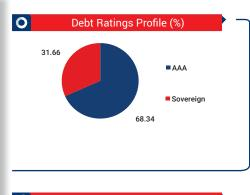
Meter
Benchmark (%)
-1.0
0.0
0.2
2.6
5.2
7.9

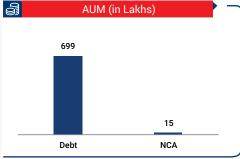
Holdings	% to Fund
G-Sec	45.65
1.44% INFLATION INDEX GS 2023	5.02
8.80% REC - 22.01.2029	3.01
8.06% REC - 27.03.2028	2.93
7.10% PFC - 11.01.2027	2.84
8.30% Fertilizer Co GOI - 07.12.23	1.90
8.29% NABARD - 24.01.2029	1.48
8.09% REC - 21.03.2028	1.48
8.01% REC - 24.03.2028	1.45
7.60% PFC - 20.02.2027	1.45
9.39% GJ SDL - 20.11.2023	0.93
Others	23.15
Corporate Debt	46.66
Corporate Debt 8.02% EXIM- 20.04.2026	46.66 2.91
•	
8.02% EXIM- 20.04.2026	2.91
8.02% EXIM- 20.04.2026 7.70% REC - 10.12.2027 10.08% IOT Utkal Energy Services Limited -	2.91 2.89
8.02% EXIM- 20.04.2026 7.70% REC - 10.12.2027 10.08% IOT Utkal Energy Services Limited - 20.03.2027	2.91 2.89 2.80
8.02% EXIM- 20.04.2026 7.70% REC - 10.12.2027 10.08% IOT Utkal Energy Services Limited - 20.03.2027 9.33% IRFC - 10.05.2026	2.91 2.89 2.80 1.52
8.02% EXIM- 20.04.2026 7.70% REC - 10.12.2027 10.08% IOT Utkal Energy Services Limited - 20.03.2027 9.33% IRFC - 10.05.2026 9.35% PGC - 29.08.2025	2.91 2.89 2.80 1.52 1.52
8.02% EXIM- 20.04.2026 7.70% REC - 10.12.2027 10.08% IOT Utkal Energy Services Limited - 20.03.2027 9.33% IRFC - 10.05.2026 9.35% PGC - 29.08.2025 8.90% PFC - 18.03.2028	2.91 2.89 2.80 1.52 1.52 1.52
8.02% EXIM- 20.04.2026 7.70% REC - 10.12.2027 10.08% IOT Utkal Energy Services Limited - 20.03.2027 9.33% IRFC - 10.05.2026 9.35% PGC - 29.08.2025 8.90% PFC - 18.03.2028 8.63% REC - 25.08.2028	2.91 2.89 2.80 1.52 1.52 1.52 1.51
8.02% EXIM- 20.04.2026 7.70% REC - 10.12.2027 10.08% IOT Utkal Energy Services Limited - 20.03.2027 9.33% IRFC - 10.05.2026 9.35% PGC - 29.08.2025 8.90% PFC - 18.03.2028 8.63% REC - 25.08.2028 8.54% NHPC - 26.11.2028	2.91 2.89 2.80 1.52 1.52 1.52 1.51 1.51
8.02% EXIM- 20.04.2026 7.70% REC - 10.12.2027 10.08% IOT Utkal Energy Services Limited - 20.03.2027 9.33% IRFC - 10.05.2026 9.35% PGC - 29.08.2025 8.90% PFC - 18.03.2028 8.63% REC - 25.08.2028 8.63% REC - 25.08.2028 8.54% NHPC - 26.11.2028 8.78% NHPC - 11.02.2026	2.91 2.89 2.80 1.52 1.52 1.52 1.51 1.51 1.51 1.50

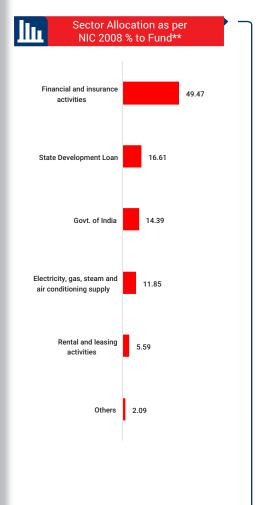
5.60

2.09

Portfolio







**NIC 2008 - Industrial sector as defined under National Industrial Classification 2008.

indicative of future performance

KOTAK PENSION GILT FUND

(ULIF-008-27/06/03-PNGLTFND-107)

🔓 Market Outlook 🔓 Fund Performance 🔓 Contents 🔓 Individual Funds 🔓 Group Funds 🚮 🔇 🔪 🖂



Investment Objective

Aims to preserve your capital and minimize your downside risk, with investment in debt and government instruments.

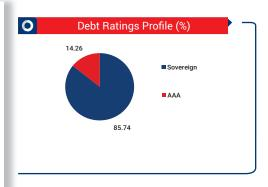
**	Date of Inception	ר 🖊
27 th June	e 2003	J
₹	AUM (in Lakhs)	ר '
179.67		
		_
₹	NAV	ר 🖊
38.9738		
<u>111</u>	Fund Manager	ר 🛑
Debt :	Manoj Bharadwaj	
<u>କ</u>	Benchmark Details	ר 🛑
Equity - 0	· · · ·	
Debt - 10	0% (IBEX)	J

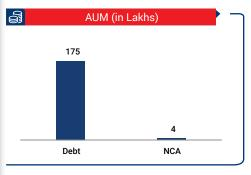
Modified Durat	ion
: & Money ket Instruments :	2.58

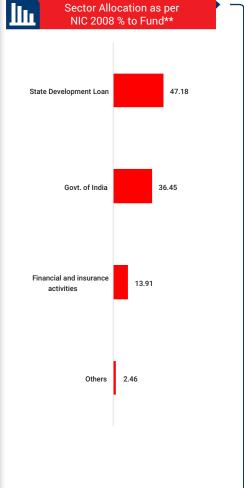
C	Asset Allocation	
	Approved (%)	Actual (%)
Gsec	80 - 100	84
MMI / Others	00 - 40	16

Performance Meter		
	Pension Gilt Fund (%)	Benchmark (%)
1 month	-0.8	-1.0
3 months	0.1	-0.3
6 months	0.5	-0.2
1 year	2.8	2.2
2 years	3.8	4.0
3 years	7.0	7.4
4 years	7.9	8.0
5 years	6.9	7.2
6 years	7.4	7.6
7 years	7.5	7.8
10 years	8.3	8.5
Inception	7.5	7.5
Past performance is not necessarily indicative of future performance		

🗐 Portfolio	
Holdings	% to Fund
G-Sec	83.63
1.44% INFLATION INDEX GS 2023	8.62
7.71% GJ SDL - 01.03.2027	6.52
7.38% MP SDL - 14.09.2026	6.44
6.65% Fertilizer Co GOI - 29.01.23	6.25
5.22% GOI - 15.06.2025	4.50
9.25% RJ SDL - 09.10.2023	4.46
7.00% GOI Fertilizer Bond - 10.12.22	4.02
8.91% MAH SDL - 05.09.2022	3.70
7.63% GOI - 17.06.2059	3.66
8.90% KA SDL - 19.12.2022	3.29
Others	32.16
MMI	13.91
NCA	2.46







KOTAK PENSION FLOATING RATE FUND

(ULIF-022-07/12/04-PNFLTRFND-107)

🔓 Market Outlook 🔓 Fund Performance 🔓 Contents 🗳 Individual Funds 🗳 Group Funds 🚮 🔇 🔪 🖂



Investment Objective

Aims to preserve capital and minimize downside risk, with investment in debt and government instruments.

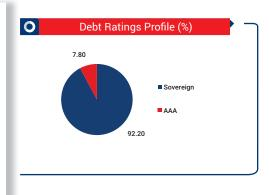
	Date of Inception ember 2004	
6 8.55	AUM (in Lakhs)	
₹ 32.1473	NAV	
Ж	Fund Manager	ך 🗖
Debt :	Manoj Bharadwaj Benchmark Details	
Equity - 0		

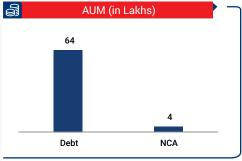
	Modified Durat	tion
Debt	& Money	
Market Instruments : 0.75		0.75

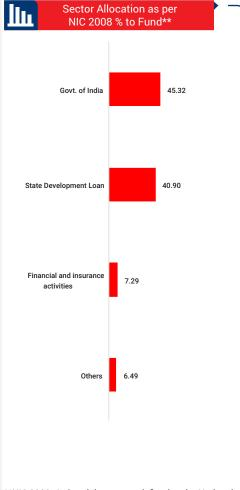
C	Asset Allocation	
	Approved (%)	Actual (%)
Gsec	00 - 75	49
Debt	25 - 100	37
MMI / Others	00 - 40	14

Performance Meter		
	Pension Floating Rate Fund (%)	Benchmark (%)
1 month	0.0	0.3
3 months	0.5	0.9
6 months	1.0	1.9
1 year	2.5	3.7
2 years	3.1	3.8
3 years	4.9	4.6
4 years	5.4	5.4
5 years	5.2	5.7
6 years	5.5	5.9
7 years	5.8	6.2
10 years	7.1	7.0
Inception	6.9	6.8
Past performance is not necessarily indicative of future performance		

📋 Portfolio	
Holdings	% to Fund
G-Sec	48.62
9.37% MAH SDL - 04.12.2023	21.10
8.84% PN SDL - 11.06.2024	5.86
8.90% MH SDL -19.12.2022	2.99
8.92% RJ SDL - 21.11.2022	2.98
8.51% PN SDL - 10.04.2023	2.94
8.15% GOI FCI Bonds - 16.10.22	2.86
6.13% GOI - 04.06.2028	2.51
8.30% Fertilizer Co GOI - 07.12.23	2.27
9.25% HR SDL 09.10.2023	2.18
9.65% TN SDL - 12.03.2024	1.25
Others	1.69
Corporate Debt	37.60
GOI FRB - 07.11.2024	37.60
MMI	7.29
NCA	6.49







PENSION MONEY MARKET FUND II

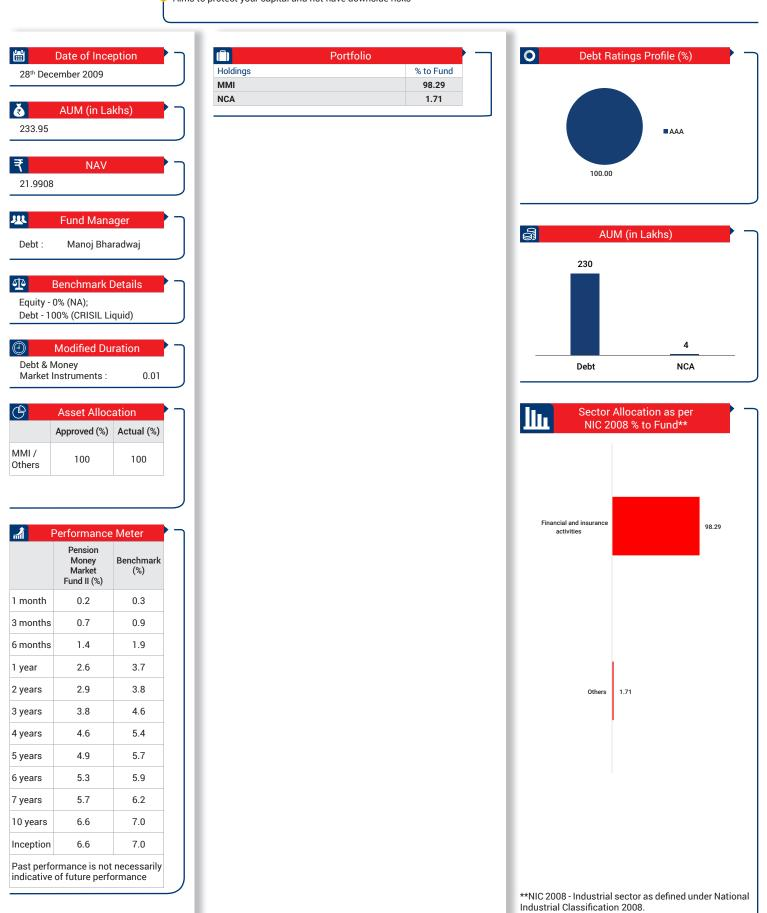
(ULIF-039-28/12/09-PNMNMKFND-107)

🔓 Market Outlook 🔓 Fund Performance 🔓 Contents 🔓 Individual Funds 🔓 Group Funds 🚮 🔇 🔪 🖂



Investment Objective

Aims to protect your capital and not have downside risks



KOTAK ADVANTAGE MULTIPLIER FUND II

(ULIF-026-21/04/06-ADVMULFND2-107)

🖺 Market Outlook 🔓 Fund Performance 🔓 Contents 🗳 Individual Funds 🗳 Group Funds 🚮 🔍 🔪 🖂



Investment Objective

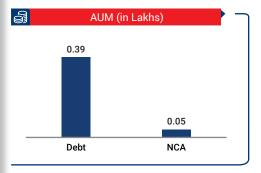
Aims for a high level of capital growth by holding a significant portion in equities. May experience high levels of shorter term volatility (downside risk).

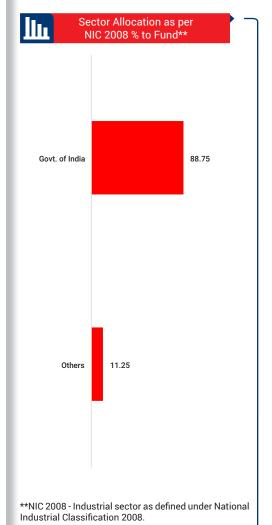
🛗 Date of Inception		-	
21 st April 2006			
Č	AUM (in La	khs)	-
0.44			_
F	NAV		
1 9.3916			
19.5910)		_
щ	Fund Mana	lger	-
Equity :	Rohit Agar	wal	
Debt :	Manoj Bha	radwaj	
নাম	Danalan ada	and the	_
<u>A</u>	Benchmark [50% (Nifty);	Details	
	0% (Crisil Com	posite Bond)	
\odot	Modified Du	ration	-
Debt & Market	Money Instruments :	4.20	
marter		1.20	_
🕒 Asset Allocation –			
	Approved (%)	Actual (%)	
Equity	00 - 100	0	
Gsec / Debt	00 - 100	89	
MMI / Others	00 - 40	11	

Kotak Advantage	Danahmarik
Multiplier Fund II (%)	Benchmark (%)
-1.4	-1.5
-1.7	-0.5
-2.0	-1.3
-1.1	9.9
-0.3	18.2
1.7	11.3
2.6	10.7
2.4	10.5
2.4	11.1
2.7	9.9
3.6	10.7
4.2	9.5
	-1.4 -1.7 -2.0 -1.1 -0.3 1.7 2.6 2.4 2.4 2.4 2.7 3.6

	Portfolio	
Holdings		% to Fund
G-Sec		88.75
7.17% GOI - 08.01.2028		81.02
9.20% GOI - 30.09.2030		7.72
MMI		0.00
NCA		11.25







DISCONTINUED POLICY FUND

(ULIF-050-23/03/11-DISPOLFND-107)

🖺 Market Outlook 🔓 Fund Performance 🔓 Contents 🔓 Individual Funds 🔓 Group Funds 🚮 🔇 🔪 🖂

kotak life

Investment Objective

Aims to provide secure returns to policies in the discontinued state, by investing in low-risk debt instruments.

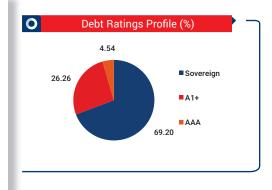
🛗 Date of Inception 🦳
23 rd March 2011
AUM (in Lakhs)
63,642.46
20.3815
Eund Manager
Debt : Manoj Bharadwaj
Benchmark Details
Debt - 100% (CRISIL Liquid)

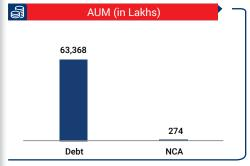
	Modified Dura	tion
Debt	& Money	
Mark	et Instruments :	0.62

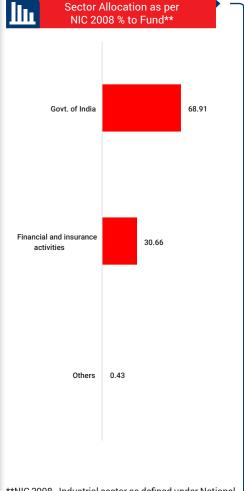
C	Asset Allocation	
	Approved (%)	Actual (%)
Gsec	60 - 100	69
MMI / Others	00 - 40	31

Performance Meter		
	Discontinued Policy Fund (%)	Benchmark (%)
1 month	0.3	0.3
3 months	0.5	0.9
6 months	1.0	1.9
1 year	2.9	3.7
2 years	3.4	3.8
3 years	4.1	4.6
4 years	4.6	5.4
5 years	4.9	5.7
6 years	5.1	5.9
7 years	5.5	6.2
10 years	6.5	7.0
Inception	6.6	7.1
Past performance is not necessarily indicative of future performance		

🛑 Portfolio	
Holdings	% to Fund
G-Sec	68.91
364 Days T Bill - 02.03.2023	18.16
GOI FRB - 22.09.2033	13.56
6.84% GOI - 19.12.2022	13.14
364 Days T Bill - 20.04.2023	9.43
GOI FRB - 04.10.2028	6.97
364 Days T Bill - 27.04.2023	4.50
182 Days T Bill - 04.05.2022	1.65
364 Days T Bill - 12.04.2023	1.50
MMI	30.66
NCA	0.43









🖺 Market Outlook 🔓 Fund Performance 🔓 Contents 🔓 Individual Funds 🗳 Group Funds 🚮 🔇 🔪 🖂 **KOTAK GROUP KOTAK GROUP KOTAK GROUP KOTAK GROUP** DYNAMIC FLOOR FUND **BALANCED FUND BOND FUND GILT FUND KOTAK GROUP MONEY KOTAK GROUP KOTAK GROUP SECURE** KOTAK GROUP SHORT MARKET FUND **FLOATING RATE FUND CAPITAL FUND TERM BOND FUND KOTAK GROUP**



KOTAK GROUP DYNAMIC FLOOR FUND

(ULGF-015-07/01/10-DYFLRFND-107)

🔓 Market Outlook 🔓 Fund Performance 🔓 Contents 🔓 Individual Funds 🔮 Group Funds 🚮 🔇 🔪 🖂

kotak life

Investment Objective

Aims to provide stable long term inflation beating growth over the medium to longer term and defend capital against short term capital shocks. Is likely to out-perform traditional balanced or equity funds during sideways or falling markets and shadow the rising equity markets.

*	Date of Ince	ption	-
07 th Ja	nuary 2010		
Č	AUM (in La	khs)	-
424.57	,		
₹	NAV		
32.847	6		
	-		_
Equity	Fund Mana		
Debt :	Manoj Bha		
			_
ন্ত	Benchmark [Details	-
	y - 30% (Nifty)		
Debt	- 70% (Crisil Cor	nposite Bond)
	Modified Du	ration	_
	Money	ation	
	Instruments :	1.97	
C	Asset Alloc	ation	-
	Approved (%)	Actual (%)	
Equity	00 - 60	8	
Gsec / Debt	00 - 100	73	

	Kotak Group Dynamic Floor Fund (%)	Benchmark (%)
1 month	-0.6	-1.3
3 months	-0.1	-0.3
6 months	0.3	-0.6
1 year	3.2	7.0
2 years	4.4	12.9
3 years	2.6	10.1
4 years	3.8	9.7
5 years	4.2	9.2
6 years	5.6	9.8
7 years	5.2	9.1
10 years	6.6	9.8
Inception	6.0	8.8

00 - 40

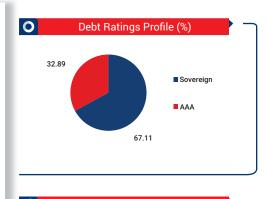
19

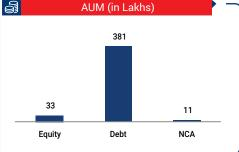
Debt


MML/

Others

Portfolio		
Holdings	% to Fund	
Equity	7.73	
Reliance Industries Ltd	0.64	
Infosys Ltd	0.49	
ICICI Bank Ltd	0.43	
SBI ETF Nifty Bank	0.34	
Housing Development Finance Corp. Ltd	0.33	
Tata Consultancy Services Ltd	0.32	
HDFC Bank Ltd	0.32	
I T C Ltd	0.30	
Larsen And Toubro Ltd	0.30	
Bharti Airtel Ltd	0.25	
Hindustan Unilever Ltd	0.24	
ICICI Prudential Bank ETF Nifty Bank Index	0.24	
Kotak Banking ETF - Dividend Payout Option	0.21	
Asian Paints Ltd	0.18	
Axis Bank Ltd	0.17	
Sun Pharmaceuticals Ltd	0.17	
Maruti Suzuki India Ltd	0.16	
Oil & Natural Gas Corporation Ltd	0.14	
Bajaj Finance Ltd	0.14	
Mahindra & Mahindra Ltd	0.14	
Others	2.22	
G-Sec	60.26	
7.37% GOI - 16.04.2023	24.06	
6.18% GOI - 04.11.2024	11.89	
6.79% GOI - 15.05.2027	11.76	
8.15% GOI FCI Bonds - 16.10.22	4.78	
9.20% GOI - 30.09.2030	2.65	
1.44% INFLATION INDEX GS 2023	1.48	
7.65% RJ SDL - 29.11.2027	0.42	
6.67% GOI - 17.12.2050	0.36	
7.62% KA SDL - 01.11.2027	0.26	
7.26% HR SDL 28.06.2027	0.26	
Others	2.35	
Corporate Debt	13.05	
9.30% PGC - 28.06.2023	3.07	
8.90% PFC - 18.03.2028	2.55	
8.63% REC - 25.08.2028	2.55	
7.85% PFC - 03.04.2028	2.45	
7.62% EXIM- 01.09.2026	2.43	
MMI	16.48	
NCA	2.48	







KOTAK GROUP BALANCED FUND

(ULGF-003-27/06/03-BALFND-107)

🚡 Market Outlook 🔓 Fund Performance 🗳 Contents 🗳 Individual Funds 🗳 Group Funds 🚮 🔇 🔪 🖂

Investment Objective

Aims for moderate growth by holding a diversified mix of equities and fixed interest instruments. May also be susceptible to moderate levels of shorter-term volatility (downside risk).

*	Date of Ince	ption	ר
27 th Jur	ne 2003		J
ě	AUM (in La	khs)	ר
1,82,83	6.41		J
₹	NAV		ך
100.794	41		
Equity:	Fund Mana Rohit Agar	<u> </u>	ך י
Debt :	Manoj Bha		
<u>1</u>	Benchmark [Details	ר י
	- 60% (BSE 10	,	
Debt -	40% (Crisil Con	nposite Bon	d)
	Modified Du	ration	
Debt &			
Market	Instruments :	3.68	
G	Asset Alloc	ation	ר
	Approved (%)	Actual (%)	
Equity	30 - 60	56	
Gsec / Debt	20 - 70	33	

A Performance Meter		
	Kotak Group Balanced Fund (%)	Benchmark (%)
1 month	-1.5	-0.9
3 months	-1.9	0.0
6 months	-2.1	-0.8
1 year	11.8	12.2
2 years	20.8	21.5
3 years	12.8	12.2
4 years	11.2	10.9
5 years	10.9	10.9
6 years	11.9	11.8
7 years	10.8	10.3
10 years	12.4	11.3
Inception	13.0	11.8

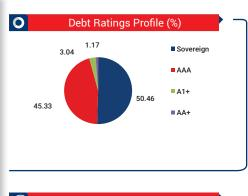
00 - 40

11

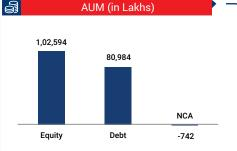
MML/

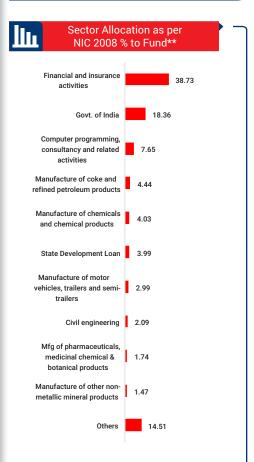
Others

Portfolio	
	% to Fund
Holdings	
Equity Reliance Industries Ltd	56.11 4.44
ICICI Bank Ltd	4.09
Infosys Ltd	3.74
ICICI Prudential Bank ETF Nifty Bank Index	2.16
SBI ETF Nifty Bank	2.08
Larsen And Toubro Ltd	1.90
State Bank of India	1.88
Kotak Banking ETF - Dividend Payout Option	1.84
Tata Consultancy Services Ltd	1.69
Axis Bank Ltd	1.54
Maruti Suzuki India Ltd	1.47
S R F Ltd	1.29
Mahindra & Mahindra Ltd	1.15
UltraTech Cement Ltd	1.13
HDFC Bank Ltd	1.10
SBI Life Insurance Company Ltd	1.05
Bajaj Finance Ltd	1.01
Bharti Airtel Ltd	0.93
Hindustan Unilever Ltd	0.93
Jindal Steel and Power Ltd	0.77
Others	19.93
G-Sec	23.92
6.54% GOI - 17.01.2032	5.12
GOI FRB - 22.09.2033	3.62
6.67% GOI - 15.12.2035	2.64
6.24% MH SDL - 11.08.2026	1.42
6.95% GOI - 16.12.2061	1.14
7.61% GOI - 09.05.2030	0.84
GOI FRB - 07.11.2024	0.60
GOI FRB - 04.10.2028	0.57
6.79% GOI - 26.12.2029	0.55
8.54% REC - 15.11.2028	0.55
Others	6.87
Corporate Debt	9.29
•	0.79
6.99% IRFC - 04.06.2041	
7.35% Bajaj Finance Ltd - 10.11.2022	0.68
5.65% Bajaj Finance Ltd - 10.05.2024	0.65
7.05% Embassy Office Parks REIT - 18.10.2026	0.57
8.56% REC - 29.11.2028	0.55
8.55% HDFC - 27.03.2029	0.48
7.09% HDB Financial services Ltd - 17.04.2023	0.39
7.40% Muthoot Finance Ltd - 05.01.2024	0.38
7.85% PFC - 03.04.2028	0.33
5.10% Sundaram Finance - 01.12.2023	0.27
Others	4.21
MMI	11.08
NCA	-0.41



kotak life





KOTAK GROUP BOND FUND

(ULGF-004-15/04/04-BNDFND-107)

🖺 Market Outlook 🔓 Fund Performance 🔓 Contents 🔓 Individual Funds 🔓 Group Funds 🚮 🔇 🔪 🖂

kotak life

Investment Objective

Returns will be in line with those of fixed interest instruments, and may provide little protection against unexpected inflation increases. Will preserve capital and minimize downside risk, with investment in debt and government instruments.

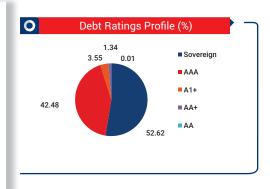
U=U 	Date of Inceptior	ı –
15 th A	pril 2004	
X		
₹	AUM (in Lakhs)	
2,31,1	95.39	
₹	NAV	- <
45.44	46	
<u>11</u>	Fund Manager	-
Debt	Manoj Bharadw	aj
ন্ত	Benchmark Detai	ls 🔷 🗖
	ty - 0% (NA) - 100% (Crisil Compo	site Bond)
	Modified Duratio	n 🏲 🗖
	& Money et Instruments :	3.90

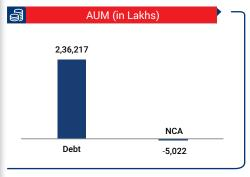
œ	Asset Allocation	
	Approved (%)	Actual (%)
Gsec	00 - 75	58
Debt	25 - 100	29
MMI / Others	00 - 40	13

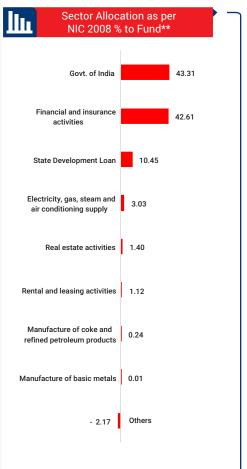
Performance Meter		
	Kotak Group Bond Fund (%)	Benchmark (%)
1 month	-0.6	-1.0
3 months	0.0	0.0
6 months	-0.2	0.2
1 year	1.9	2.6
2 years	4.7	5.2
3 years	8.0	7.9
4 years	8.4	7.9
5 years	7.4	7.1
6 years	7.8	7.6
7 years	8.0	7.8
10 years	8.7	8.2
Inception	8.7	6.8

Past performance is not necessarily indicative of future performance

Portfolio	
Holdings	% to Fund
G-Sec	58.15
6.54% GOI - 17.01.2032	11.83
GOI FRB - 22.09.2033	8.92
6.67% GOI - 15.12.2035	5.88
6.24% MH SDL - 11.08.2026	2.81
6.95% GOI - 16.12.2061	2.75
6.79% GOI - 26.12.2029	1.93
8.54% REC - 15.11.2028	1.80
6.45% REC - 07.01.2031	1.61
GOI FRB - 07.11.2024	1.56
7.08% MP SDL - 09.03.2029	1.54
Others	17.52
Corporate Debt	29.26
7.35% Bajaj Finance Ltd - 10.11.2022	1.99
8.55% HDFC - 27.03.2029	1.70
7.09% HDB Financial services Ltd - 17.04.2023	1.67
8.56% REC - 29.11.2028	1.66
5.65% Bajaj Finance Ltd - 10.05.2024	1.59
7.05% Embassy Office Parks REIT - 18.10.2026	1.40
5.10% Sundaram Finance - 01.12.2023	1.18
7.40% Muthoot Finance Ltd - 05.01.2024	0.98
6.99% IRFC - 04.06.2041	0.88
7.85% PFC - 03.04.2028	0.82
Others	15.40
MMI	14.75
NCA	-2.17







KOTAK GROUP GILT FUND

(ULGF-002-27/06/03-GLTFND-107)

🖺 Market Outlook 🔓 Fund Performance 🗳 Contents 🗳 Individual Funds 🗳 Group Funds 🚮 🔇 🔪 🖂

Holdings

GOI FRB - 22.09.2033

6.54% GOI - 17.01.2032

6.67% GOI - 15.12.2035

GOI FRB - 04.10.2028

G-Sec

kotak life

Investment Objective

Returns will be in line with those of fixed interest instruments, and may provide little protection against unexpected inflation increases. Will preserve capital and minimize downside risk, with investment in debt and government instruments.

% to Fund

94.87

15.82

14.23

11 26

5.29

	Date of Inception	• -
27 th June		
ě	AUM (in Lakhs)	ר
14,068.7	9	
₹	NAV	ר 🗖
40.0302		
Ж	Fund Manager	ך 🛑
Debt :	Manoj Bharadwaj	
6]6 E	Benchmark Details	
Equity -	0% (NA) 00% (IBEX)	•
	Modified Duration	

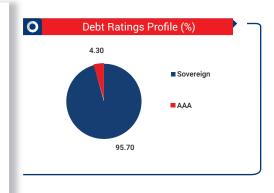
\bigcirc	Modified Dura	tion
Deb	t & Money	
Mar	ket Instruments :	4.29

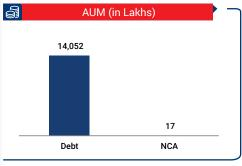
C	Asset Allocation	
	Approved (%)	Actual (%)
Gsec	80 - 100	95
MMI / Others	00 - 20	5

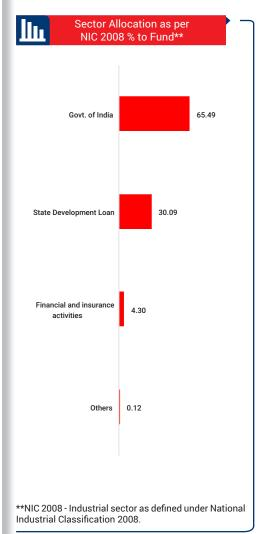
A F	Performance	Meter
	Kotak Group Gilt Fund (%)	Benchmark (%)
1 month	-0.5	-1.0
3 months	0.0	-0.3
6 months	-0.2	-0.2
1 year	1.5	2.2
2 years	3.6	4.0
3 years	7.2	7.4
4 years	8.0	8.0
5 years	7.1	7.2
6 years	7.5	7.6
7 years	7.6	7.8
10 years	8.5	8.5
Inception	7.6	7.5
Past performance is not necessarily indicative of future performance		

5.24% MH SDL - 11.08.2026 7.69% GOI - 17.06.2043 9.12% GJ SDL - 23.05.2022 7.08% MP SDL - 09.03.2029	4.60 4.53 4.28 3.89
9.12% GJ SDL - 23.05.2022 7.08% MP SDL - 09.03.2029	4.28
7.08% MP SDL - 09.03.2029	-
	2 00
	3.09
7.16% GOI - 20.09.2050	2.83
7.65% TN SDL -06.12.2027	2.83
Others	25.31
MMI	5.01
NCA	0.12

Portfolio







KOTAK GROUP FLOATING RATE FUND

(ULGF-005-07/12/04-FLTRFND-107)

🖞 Market Outlook 🗳 Fund Performance 🗳 Contents 🗳 Individual Funds 🗳 Group Funds 🚮 🔇 🔪 🖂

kotak life

Investment Objective

Returns will be in line with those of fixed interest instruments, and may provide little protection against unexpected inflation increases Will preserve capital and minimize downside risk, with investment in debt and government instruments.

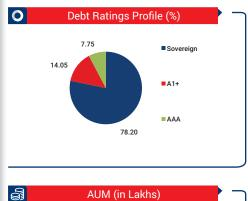
Date of Inception 07 th December 2004	
AUM (in Lakhs) 9,838.64	
₹ NAV 34.3785	
Eund Manager Debt : Manoj Bharadwaj	
Benchmark Details Equity - 0% (NA)	ך ר
Debt - 100% (CRISIL Liquid)	

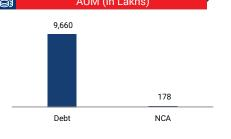
Modified Duration		ration
De	bt & Money	
M	arket Instruments :	0.61

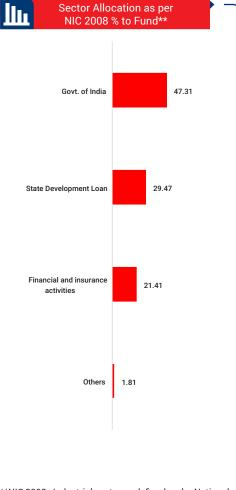
C	Asset Allocation	
	Approved (%)	Actual (%)
Gsec	00 - 75	36
Debt	25 - 100	48
MMI / Others	00 - 40	16

Performance Meter		
	Kotak Group Floating Rate Fund (%)	Benchmark (%)
1 month	0.1	0.3
3 months	0.6	0.9
6 months	1.2	1.9
1 year	3.1	3.7
2 years	3.7	3.8
3 years	5.2	4.6
4 years	5.9	5.4
5 years	5.7	5.7
6 years	6.0	5.9
7 years	6.3	6.2
10 years	7.5	7.0
Inception	7.4	6.8

📋 Portfolio	
Holdings	% to Fund
G-Sec	35.63
9.37% MAH SDL - 04.12.2023	14.71
8.92% RJ SDL - 21.11.2022	4.26
9.12% GJ SDL - 23.05.2022	3.06
8.62% MAH SDL - 20.02.2023	2.09
8.84% PN SDL - 11.06.2024	1.97
8.30% Fertilizer Co GOI - 07.12.23	1.51
8.15% GOI FCI Bonds - 16.10.22	1.13
8.68% GJ SDL - 06.02.2023	1.10
8.28% GOI - 21.09.2027	1.08
6.84% GOI - 19.12.2022	1.03
Others	3.69
Corporate Debt	48.30
GOI FRB - 07.11.2024	31.44
GOI FRB - 22.09.2033	9.71
HDB Financial services Ltd FBIL MIBOR 3M - 20.10.2022	7.15
MMI	14.26
NCA	1.81







KOTAK GROUP MONEY MARKET FUND

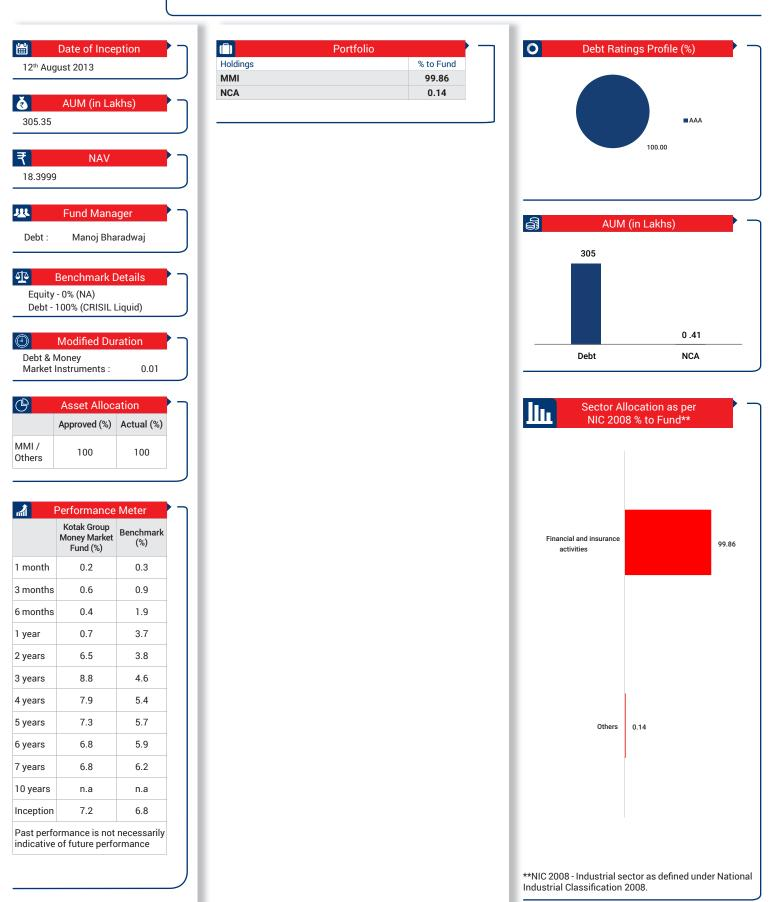
(ULGF-001-27/06/03-MNMKFND-107)

🖺 Market Outlook 🔓 Fund Performance 🔓 Contents 🔓 Individual Funds 🔓 Group Funds 🚮 🔇 🔪 🖂



Investment Objective

Will protect capital and not have downside risks.



KOTAK GROUP SECURE CAPITAL FUND

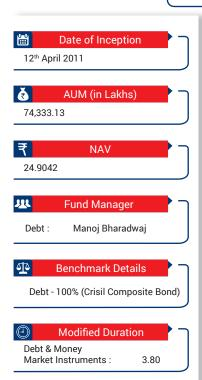
(ULGF-016-12/04/11-SECCAPFND-107)

🔓 Market Outlook 🔓 Fund Performance 🔓 Contents 🔓 Individual Funds 🗳 Group Funds 🚮 🔇 🔪 🖂

kotak life

Investment Objective

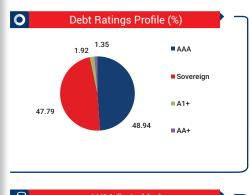
The portfolio will consist of highly rated debt instruments including corporate debt and infrastructure debt assets as defined in the IRDA regulations, Government securities and short term investments.

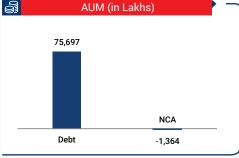


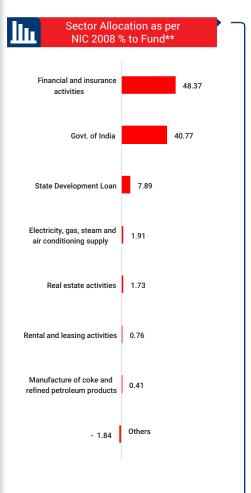
C	Asset Allocation	
	Approved (%)	Actual (%)
Gsec	00 - 75	52
Debt	25 - 100	30
MMI / Others	00 - 40	18

Performance Meter		
	Kotak Group Secure Capital Fund (%)	Benchmark (%)
1 month	-0.6	-1.0
3 months	-0.1	0.0
6 months	-0.4	0.2
1 year	1.6	2.6
2 years	4.5	5.2
3 years	7.7	7.9
4 years	8.2	7.9
5 years	7.2	7.1
6 years	7.6	7.6
7 years	7.7	7.8
10 years	8.5	8.2
Inception	8.6	8.1
Past performance is not necessarily indicative of future performance		

Portfolio	
Holdings	% to Fund
G-Sec	52.51
6.54% GOI - 17.01.2032	11.10
GOI FRB - 22.09.2033	8.56
6.67% GOI - 15.12.2035	4.61
6.95% GOI - 16.12.2061	3.25
6.24% MH SDL - 11.08.2026	1.93
GOI FRB - 04.10.2028	1.72
6.79% GOI - 26.12.2029	1.67
6.45% REC - 07.01.2031	1.67
8.54% REC - 15.11.2028	1.47
6.99% UP SDL - 27.10.2031	1.47
Others	15.05
Corporate Debt	29.64
7.09% HDB Financial services Ltd - 17.04.2023	2.36
7.35% Bajaj Finance Ltd - 10.11.2022	2.30
6.83% HDFC - 08.01.2031	1.95
7.05% Embassy Office Parks REIT - 18.10.2026	1.73
5.65% Bajaj Finance Ltd - 10.05.2024	1.51
8.55% HDFC - 27.03.2029	1.47
6.99% IRFC - 04.06.2041	1.28
8.56% REC - 29.11.2028	1.21
6.90% IRFC - 05.06.2035	0.90
5.78% HDFC - 25.11.2025	0.89
Others	14.04
MMI	19.69
NCA	-1.84







KOTAK GROUP SHORT TERM BOND FUND

(ULGF-018-18/12/13-SHTRMBND-107)

🖺 Market Outlook 🔓 Fund Performance 🔓 Contents 🗳 Individual Funds 🗳 Group Funds 🚮 🔇 🔪 🖂



Investment Objective

Will generate stable returns through investments in a suitable mix of debt and money market instruments.

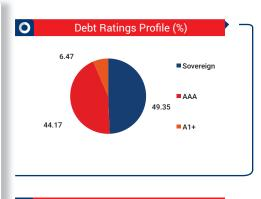
🛗 Date of Inception
19 th October 2015
👌 🛛 AUM (in Lakhs)
7,669.76
₹ NAV
15.0508
👭 Fund Manager
Debt : Manoj Bharadwaj
Benchmark Details
Benchmark Details
100%-CRISIL Short Term Bond Fund Index
100%-CRISIL Short Term Bond Fund Index
100%-CRISIL Short Term Bond Fund

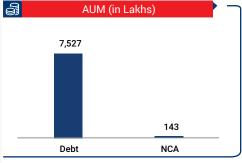
G	Asset Allocation	
	Approved (%)	Actual (%)
Gsec	00 - 50	48
Debt	25 - 75	39
MMI / Others	10 - 75	13

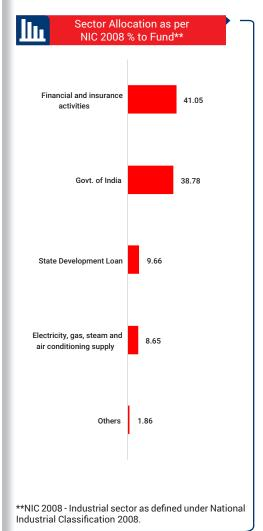
Performance Meter		
	Kotak Group Short Term Bond Fund (%)	Benchmark (%)
1 month	-0.2	-0.3
3 months	0.3	0.6
6 months	0.7	1.5
1 year	2.9	4.0
2 years	4.1	6.1
3 years	5.8	7.4
4 years	6.3	7.5
5 years	6.1	7.1
6 years	6.4	7.4
7 years	n.a	n.a
10 years	n.a	n.a
Inception	6.5	7.5

Past performance is not necessaril indicative of future performance

Portfolio	
Holdings	% to Fund
G-Sec	48.44
GOI FRB - 22.09.2033	27.69
5.63% GOI - 12.04.2026	5.69
7.59% GOI - 11.01.2026	5.40
9.50% GJ SDL - 11.09.2023	2.74
9.69% PN SDL - 12.02.2024	1.39
8.90% KA SDL - 19.12.2022	1.34
7.20% MH SDL -09.08.2027	1.26
9.25% RJ SDL - 09.10.2023	1.03
8.91% MAH SDL - 05.09.2022	0.87
8.90% MH SDL -19.12.2022	0.67
Others	0.36
Corporate Debt	38.85
5.45% NTPC - 15.10.2025	8.65
9.05% HDFC - 20.11.2023	6.81
5.32% NHB - 01.09.2023	6.54
7.35% Bajaj Finance Ltd - 10.11.2022	5.94
5.10% Sundaram Finance - 01.12.2023	3.90
9.25% LIC Housing Finance - 12.11.2022	1.59
5.78% HDFC - 25.11.2025	1.40
7.70% REC - 10.12.2027	1.35
7.33% IRFC - 28.08.2027	0.66
9.35% REC - 15.06.2022	0.52
Others	1.48
MMI	10.85
NCA	1.86








KOTAK GROUP PRUDENT FUND

(ULGF-019-04/07/17-KGPFFND-107)

🚡 Market Outlook 🔓 Fund Performance 🗳 Contents 🗳 Individual Funds 🗳 Group Funds 🚮 🔇 🔪 🖂

Investment Objective

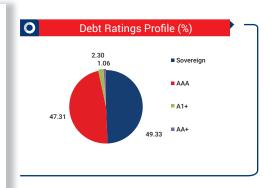
Aims to provide enhanced long term returns by taking a moderate exposure to equity and equity related securities and active management of a fixed income portfolio.



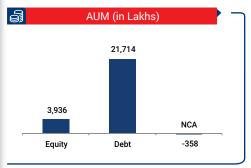
C	Asset Allocation	
	Approved (%)	Actual (%)
Equity	00 - 20	16
Gsec / Debt	40 - 100	53
MMI / Others	00 - 40	31

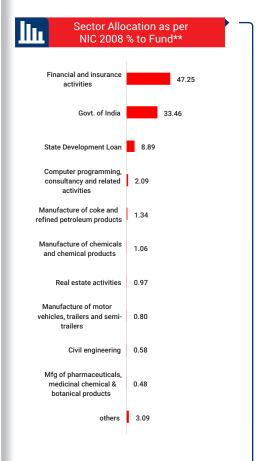
A Performance Meter		
	Kotak Group Prudent Fund (%)	Benchmark (%)
1 month	-0.8	-0.9
3 months	-0.7	0.0
6 months	-1.0	-0.1
1 year	4.3	5.8
2 years	8.7	10.5
3 years	8.9	9.5
4 years	n.a	n.a
5 years	n.a	n.a
6 years	n.a	n.a
7 years	n.a	n.a
10 years	n.a	n.a
Inception	9.5	9.4
Past performance is not necessarily indicative of future performance		

Portfolio	
Holdings	% to Fund
Equity	15.56
Reliance Industries Ltd	1.34
ICICI Bank Ltd	1.10
Infosys Ltd	1.00
SBI ETF Nifty Bank	0.62
ICICI Prudential Bank ETF Nifty Bank Index	0.58
State Bank of India	0.53
Larsen And Toubro Ltd	0.53
Kotak Banking ETF - Dividend Payout Option	0.51
Tata Consultancy Services Ltd	0.51
Axis Bank Ltd	0.46
Maruti Suzuki India Ltd	0.42
UltraTech Cement Ltd	0.33
Mahindra & Mahindra Ltd	0.32
Bajaj Finance Ltd	0.31
HDFC Bank Ltd	0.30
SBI Life Insurance Company Ltd	0.30
S R F Ltd	0.29
Bharti Airtel Ltd	0.26
Hindustan Unilever Ltd	0.25
Titan Industries Ltd	0.23
Others	5.34
G-Sec	43.17
6.54% GOI - 17.01.2032	9.29
GOI FRB - 22.09.2033	7.04
6.67% GOI - 15.12.2035	3.99
6.24% MH SDL - 11.08.2026	3.46
6.79% GOI - 26.12.2029	2.91
6.95% GOI - 16.12.2061	1.72
7.17% GOI - 08.01.2028	1.66
GOI FRB - 04.10.2028	1.53
6.99% UP SDL - 27.10.2031	1.32
9.50% GJ SDL - 11.09.2023	1.25
Others	9.00
Corporate Debt	10.37
6.99% IRFC - 04.06.2041	3.01
7.05% Embassy Office Parks REIT - 18.10.2026	0.97
5.65% Bajaj Finance Ltd - 10.05.2024	0.93
7.40% Muthoot Finance Ltd - 05.01.2024	0.55
9.24% LIC Housing Finance - 30.09.2024	0.50
8.56% REC - 29.11.2028	0.30
5.78% HDFC - 25.11.2025	0.43
7.85% PFC - 03.04.2028	0.42
10.08% IOT Utkal Energy Services Limited -	
20.03.2027	0.37
7.35% Bajaj Finance Ltd - 10.11.2022	0.36
Others	2.32
MMI	32.31
NCA	-1.41



kotak life





ANNEXURE



🖺 Market Outlook 🔓 Fund Performance 🔓 Contents 🔓 Individual Funds 🗳 Group Funds 🚮 🔇 🔪 🖂

The Break-up of Others is as given below

Equity	Classic Opportunities Fund
Others	35.02
ICICI Prudential Bank ETF Nifty Bank Index	1.24
Tata Steel Ltd	1.23
Wipro Ltd	1.18
United Spirits Ltd	1.18
Tata Motors Ltd	1.17
HCL Technologies Ltd	1.15
Housing Development Finance Corp. Ltd	1.15
Asian Paints Ltd	1.13
Titan Industries Ltd	1.03
J B Chemicals & Pharmaceuticals Ltd	1.01
Cummins India Ltd	0.96
Brigade Enterprises Ltd	0.96
Bharat Electronics Ltd	0.96
V I P Industries Ltd	0.91
Astral Poly Technik Ltd	0.85
ACC Ltd	0.81
P I Industries Ltd	0.81
Angel Broking Ltd	0.78
Godrej Consumer Products Limited	0.77
Kajaria Ceramics Ltd	0.74
Apollo Hospitals Enterprise Ltd	0.74
Honeywell Automation India Ltd	0.74
Dixon Technologies India Ltd	0.73
United Breweries LTD	0.71
Interglobe Aviation Ltd	0.71
ICICI Prudential IT ETF	0.70
P N C Infratech Ltd	0.70
Century Plyboards India Ltd	0.70
Mphasis Ltd	0.62
Jindal Steel and Power Ltd	0.62
Jubilant Foodworks Ltd	0.58
PB Fintech Limited	0.55
Kotak IT ETF	0.54
Torrent Pharmaceuticals Ltd	0.53
Hero Honda Motors Ltd	0.51
Vedant Fashions Ltd	0.51
Polycab India Limited	0.49
Cipla Ltd	0.49
Persistent Systems Limited	0.46
Aavas Financiers Ltd	0.45
Aditya Birla Fashion & Retail Ltd	0.45
Balrampur Chini Mills Ltd	0.44
Zensar Technologies Limited	0.44
Motherson Sumi Systems Ltd	0.43
Emami Ltd	0.37
Tata Power Company Ltd	0.29
JK Cement Limited	0.24
Bandhan Bank Limited	0.24
	0.20
J K Paper Ltd Max Financial Services Ltd	0.13

Equity	Balanced Fund
Others	20.33
Sun Pharmaceuticals Ltd	0.75
P I Industries Ltd	0.75
Interglobe Aviation Ltd	0.69
Titan Industries Ltd	0.68
Wipro Ltd	0.67
Greenpanel Industries Limited	0.66
Asian Paints Ltd	0.66
Brigade Enterprises Ltd	0.66
J B Chemicals & Pharmaceuticals Ltd	0.65
V I P Industries Ltd	0.61
Hindalco Industries Ltd	0.61
Bata India Ltd	0.60
Somany Ceramics Ltd	0.60
Angel Broking Ltd	0.58
Bajaj Finance Ltd	0.57
United Spirits Ltd	0.56
Hero Honda Motors Ltd	0.56
Cummins India Ltd	0.56
Aditya Birla Fashion & Retail Ltd	0.54
Honeywell Automation India Ltd	0.52
ICICI Prudential IT ETF	0.51
Crompton Greaves Consumer Electricals Limited	0.50
Balrampur Chini Mills Ltd	0.48
Dixon Technologies India Ltd	0.48
United Breweries LTD	0.48
Bharat Electronics Ltd	0.45
Alkem Laboratories Ltd	0.45
Ashok Levland Ltd	0.44
Dalmia Bharat Limited	0.43
Apollo Hospitals Enterprise Ltd	0.43
Godrei Consumer Products Limited	0.42
Zensar Technologies Limited	0.40
Bandhan Bank Limited	0.38
HCL Technologies Ltd	0.38
Mphasis Ltd	0.35
Shree Cement Ltd	0.35
Vedant Fashions Ltd	0.25
Ashoka Buildcon Ltd	0.19
Krsnaa Diagnostics Ltd	0.17
Aavas Financiers Ltd	0.16
Jubilant Foodworks Ltd	0.10
Bharti Airtel Limited Partly Paid Up	0.03

Equity	Frontline Equity Fund
Others	33.55
P I Industries Ltd	1.23
Sun Pharmaceuticals Ltd	1.21
Aditya Birla Fashion & Retail Ltd	1.16
Wipro Ltd	1.15
Angel Broking Ltd	1.15
Jindal Steel and Power Ltd	1.14
Interglobe Aviation Ltd	1.11
Titan Industries Ltd	1.10
J B Chemicals & Pharmaceuticals Ltd	1.07
Brigade Enterprises Ltd	1.04
Asian Paints Ltd	1.03
Greenpanel Industries Limited	1.02
Hindalco Industries Ltd	1.02
V I P Industries Ltd Bata India Ltd	1.00
	0.95
Somany Ceramics Ltd Cummins India Ltd	0.94
Hero Honda Motors Ltd	0.91
United Breweries LTD	0.90
United Spirits Ltd	0.89
Honeywell Automation India Ltd	0.87
Crompton Greaves Consumer Electricals Limited	0.84
Balrampur Chini Mills Ltd	0.80
ICICI Prudential IT ETF	0.78
Dixon Technologies India Ltd	0.75
HCL Technologies Ltd	0.74
Apollo Hospitals Enterprise Ltd	0.72
Ashok Leyland Ltd	0.72
Bharat Electronics Ltd	0.72
Dalmia Bharat Limited	0.68
Alkem Laboratories Ltd	0.68
Godrej Consumer Products Limited	0.66
Zensar Technologies Limited	0.65
Bandhan Bank Limited	0.65
Shree Cement Ltd	0.55
Mphasis Ltd	0.47
Ashoka Buildcon Ltd	0.30
Krsnaa Diagnostics Ltd	0.27
Tata Motors Ltd	0.25
Jubilant Foodworks Ltd	0.21
Vedant Fashions Ltd	0.20
Aavas Financiers Ltd	0.14
Bharti Airtel Limited Partly Paid Up	0.04

Equity	Kotak Opportunities Fund
Others	35.90
Mahindra & Mahindra Ltd	1.28
Housing Development Finance Corp. Ltd	1.28
Tata Motors Ltd	1.25
Tata Steel Ltd	1.24
HCL Technologies Ltd	1.20
United Spirits Ltd	1.20
Asian Paints Ltd	1.19
Wipro Ltd	1.18
Titan Industries Ltd	1.04
J B Chemicals & Pharmaceuticals Ltd	1.01
Cummins India Ltd	1.00
Brigade Enterprises Ltd	0.96
Bharat Electronics Ltd	0.96
V I P Industries Ltd	0.93
Astral Poly Technik Ltd	0.87
Angel Broking Ltd	0.85
P I Industries Ltd	0.84
ACC Ltd	0.82
United Breweries LTD	0.79
Godrej Consumer Products Limited	0.77
Dixon Technologies India Ltd	0.76
Kajaria Ceramics Ltd	0.75
Honeywell Automation India Ltd	0.75
Apollo Hospitals Enterprise Ltd	0.75
Interglobe Aviation Ltd	0.73
P N C Infratech Ltd	0.72
Century Plyboards India Ltd	0.72
ICICI Prudential IT ETF	0.70
Mphasis Ltd	0.63
Jindal Steel and Power Ltd	0.62
Jubilant Foodworks Ltd	0.62
PB Fintech Limited	0.58
Kotak IT ETF	0.55
Polycab India Limited	0.53
Hero Honda Motors Ltd	0.52
Cipla Ltd	0.49
Torrent Pharmaceuticals Ltd	0.48
Aditya Birla Fashion & Retail Ltd	0.48
Persistent Systems Limited	0.47
Aavas Financiers Ltd	0.46
Zensar Technologies Limited	0.46
Balrampur Chini Mills Ltd	0.45
Vedant Fashions Ltd	0.37
Motherson Sumi Systems Ltd	0.36
Emami Ltd	0.33
Tata Power Company Ltd	0.24
JK Cement Limited	0.24
Bandhan Bank Limited	0.24
J K Paper Ltd	0.13
Max Financial Services Ltd	0.12

ANNEXURE



🖺 Market Outlook 🔓 Fund Performance 🔓 Contents 🔓 Individual Funds 🗳 Group Funds 🚮 🔇 🔪 🖂

The Break-up of Others is as given below

Equity K	otak Aggressive Growth Fund
Others	26.33
Sun Pharmaceuticals Ltd	1.68
Asian Paints Ltd	1.50
Hindalco Industries Ltd	1.46
Bata India Ltd	1.16
Jindal Steel and Power Ltd	1.16
P I Industries Ltd	1.14
Godrej Consumer Products Limited	1.10
Alkem Laboratories Ltd	1.08
SBI Life Insurance Company Ltd	1.05
United Breweries LTD	1.05
Ashok Leyland Ltd	1.05
Interglobe Aviation Ltd	1.03
Aditya Birla Fashion & Retail Ltd	1.01
Crompton Greaves Consumer Electricals	Limited 0.96
Bharat Electronics Ltd	0.95
ICICI Prudential IT ETF	0.95
Honeywell Automation India Ltd	0.93
Shree Cement Ltd	0.86
Apollo Hospitals Enterprise Ltd	0.82
Dalmia Bharat Limited	0.78
Hero Honda Motors Ltd	0.73
Cummins India Ltd	0.68
HCL Technologies Ltd	0.56
Mphasis Ltd	0.55
Tata Steel Ltd	0.49
Bandhan Bank Limited	0.47
TATA CONSUMER PRODUCTS LIMITED	0.38
Wipro Ltd	0.22
Tech Mahindra Ltd	0.22
Jubilant Foodworks Ltd	0.21
Bharti Airtel Limited Partly Paid Up	0.07

Equity K	otak Dynamic Balanced Fund
Others	14.69
Hindalco Industries Ltd	0.93
Brigade Enterprises Ltd	0.88
Coromandel International Ltd	0.88
Mahindra & Mahindra Ltd	0.88
Dr Reddys Laboratories Ltd	0.88
HCL Technologies Ltd	0.84
Bharat Petroleum Corporation Ltd	0.81
Max Financial Services Ltd	0.79
Eicher Motors Ltd	0.67
Hero Honda Motors Ltd	0.67
HDFC Standard Life Insurance Company L	td 0.65
National Thermal Power Corporation Ltd	0.61
Interglobe Aviation Ltd	0.59
ICICI Lombard General Insurance Company	y Ltd 0.54
Hindustan Petroleum Corporation Ltd	0.54
Petronet L N G Ltd	0.53
Nestle (India) Ltd	0.52
P N C Infratech Ltd	0.44
SBI Life Insurance Company Ltd	0.43
Jubilant Foodworks Ltd	0.35
Bajaj Auto Ltd	0.34
Supreme Industries Ltd	0.32
TATA CONSUMER PRODUCTS LIMITED	0.22
P I Industries Ltd	0.19
Britannia Industries Ltd	0.15
Bharti Airtel Limited Partly Paid Up	0.06

Equity	Pension Classic Opportunities Fund
Others	10.94
National Thermal Power Corporat	tion Ltd 1.59
Jindal Steel and Power Ltd	1.45
Dr Reddys Laboratories Ltd	1.40
Shree Cement Ltd	1.37
Britannia Industries Ltd	1.31
Hero Honda Motors Ltd	1.25
Cipla Ltd	1.06
HDFC Standard Life Insurance Co	ompany Ltd 0.92
Bharat Petroleum Corporation Lto	d 0.48
Bharti Airtel Limited Partly Paid U	Jp 0.12

Equity	Guarantee Fund
Others	10.31
Tata Steel Ltd	0.55
Titan Industries Ltd	0.55
J S W Steel Ltd	0.54
Hindalco Industries Ltd	0.53
HCL Technologies Ltd	0.50
Nestle (India) Ltd	0.49
Adani Ports and Special Economic Zone Ltd	0.47
Oil & Natural Gas Corporation Ltd	0.45
Divis Laboratories Ltd	0.44
Tata Motors Ltd	0.42
Grasim Industries Ltd	0.40
Cipla Ltd	0.39
Dr Reddys Laboratories Ltd	0.38
Bajaj Auto Ltd	0.35
Apollo Hospitals Enterprise Ltd	0.35
Tech Mahindra Ltd	0.34
Wipro Ltd	0.33
Bajaj Finserv Ltd	0.31
Britannia Industries Ltd	0.29
UPL Ltd	0.29
Eicher Motors Ltd	0.28
TATA CONSUMER PRODUCTS LIMITED	0.26
Hero Honda Motors Ltd	0.25
Shree Cement Ltd	0.25
IndusInd Bank Ltd	0.23
HDFC Standard Life Insurance Company Ltd	0.19
SBI Life Insurance Company Ltd	0.17
Bharat Petroleum Corporation Ltd	0.17
Coal India Ltd	0.14

Others	24.45
	24.40
P I Industries Ltd	1.03
Greenpanel Industries Limited	0.97
Jindal Steel and Power Ltd	0.95
Asian Paints Ltd	0.94
Somany Ceramics Ltd	0.94
Interglobe Aviation Ltd	0.92
Titan Industries Ltd	0.91
V I P Industries Ltd	0.89
Kotak Banking ETF - Dividend Payout Optior	ו 0.89
United Spirits Ltd	0.83
J B Chemicals & Pharmaceuticals Ltd	0.83
Housing Development Finance Corp. Ltd	0.81
Hindalco Industries Ltd	0.78
Bata India Ltd	0.77
Cummins India Ltd	0.76
Hero Honda Motors Ltd	0.75
ICICI Prudential IT ETF	0.69
Dixon Technologies India Ltd	0.68
United Breweries LTD	0.67
Alkem Laboratories Ltd	0.66
Balrampur Chini Mills Ltd	0.64
Zensar Technologies Limited	0.59
Bharat Electronics Ltd	0.59
Godrej Consumer Products Limited	0.58
Angel Broking Ltd	0.54
HCL Technologies Ltd	0.53
Crompton Greaves Consumer Electricals Lir	nited 0.52
Shree Cement Ltd	0.50
Apollo Hospitals Enterprise Ltd	0.50
Dalmia Bharat Limited	0.50
Wipro Ltd	0.43
Bandhan Bank Limited	0.42
Mphasis Ltd	0.40
Krsnaa Diagnostics Ltd	0.26
Aavas Financiers Ltd	0.22
Ashok Leyland Ltd	0.19
Ashoka Buildcon Ltd	0.15
Jubilant Foodworks Ltd	0.14
Bharti Airtel Limited Partly Paid Up	0.04
Vedant Fashions Ltd	0.02

ANNEXURE



🖺 Market Outlook 🔓 Fund Performance 🗳 Contents 🗳 Individual Funds 🗳 Group Funds 🧰 🔇 🔪 🖂

The Break-up of Others is as given below

Equity	Pension Frontline Equity Fund
Others	15.91
Mahindra & Mahindra Ltd	1.76
Bharat Petroleum Corporation Ltd	1.75
Shree Cement Ltd	1.63
State Bank of India	1.59
UltraTech Cement Ltd	1.43
Maruti Suzuki India Ltd	1.41
Hero Honda Motors Ltd	1.25
HCL Technologies Ltd	1.22
Dr Reddys Laboratories Ltd	1.10
Housing Development Finance Corp. Ltd	d 1.00
Britannia Industries Ltd	0.81
IndusInd Bank Ltd	0.48
HDFC Standard Life Insurance Company	y Ltd 0.38
Bharti Airtel Limited Partly Paid Up	0.09

Equity Kotak	Kotak Pension Opportunities Fund	
Others	16.13	
National Thermal Power Corporation Ltd	1.68	
Cipla Ltd	1.53	
Nestle (India) Ltd	1.41	
Dr Reddys Laboratories Ltd	1.40	
HCL Technologies Ltd	1.19	
Kotak Banking ETF - Dividend Payout Optic	on 1.13	
Britannia Industries Ltd	1.01	
Shree Cement Ltd	1.00	
Brigade Enterprises Ltd	1.00	
Bharat Petroleum Corporation Ltd	0.83	
Tech Mahindra Ltd	0.79	
Eicher Motors Ltd	0.71	
Hero Honda Motors Ltd	0.69	
JK Cement Limited	0.53	
HDFC Standard Life Insurance Company Lt	td 0.50	
Supreme Industries Ltd	0.34	
I T C Ltd	0.28	
Bharti Airtel Limited Partly Paid Up	0.11	

Equity	Pension Guarantee Fund
Others	11.78
Titan Industries Ltd	0.62
Tata Steel Ltd	0.62
J S W Steel Ltd	0.62
Hindalco Industries Ltd	0.60
HCL Technologies Ltd	0.57
Nestle (India) Ltd	0.56
Adani Ports and Special Economic Zone Ltd	0.54
Oil & Natural Gas Corporation Ltd	0.51
Divis Laboratories Ltd	0.50
Tata Motors Ltd	0.48
Grasim Industries Ltd	0.46
Cipla Ltd	0.44
Dr Reddys Laboratories Ltd	0.44
Bajaj Auto Ltd	0.40
Apollo Hospitals Enterprise Ltd	0.40
Tech Mahindra Ltd	0.39
Wipro Ltd	0.37
Bajaj Finserv Ltd	0.36
Britannia Industries Ltd	0.34
UPL Ltd	0.33
Eicher Motors Ltd	0.32
TATA CONSUMER PRODUCTS LIMITED	0.30
Shree Cement Ltd	0.30
Hero Honda Motors Ltd	0.29
IndusInd Bank Ltd	0.26
HDFC Standard Life Insurance Company Ltd	0.22
SBI Life Insurance Company Ltd	0.20
Bharat Petroleum Corporation Ltd	0.19
Coal India Ltd	0.16

Equity	Pension Balanced Fund II
Others	8.45
Housing Development Finance Corp. Ltd	0.78
Tata Steel Ltd	0.68
Britannia Industries Ltd	0.57
Mahindra & Mahindra Ltd	0.57
Hindustan Unilever Ltd	0.53
HCL Technologies Ltd	0.48
Eicher Motors Ltd	0.42
State Bank of India	0.38
Sun Pharmaceuticals Ltd	0.34
Interglobe Aviation Ltd	0.32
Hero Honda Motors Ltd	0.32
Bharat Petroleum Corporation Ltd	0.32
Power Grid Corporation of India Ltd	0.28
National Thermal Power Corporation Ltd	0.28
J S W Steel Ltd	0.24
Indian Oil Corporation Ltd	0.23
Oil & Natural Gas Corporation Ltd	0.23
Adani Ports and Special Economic Zone Ltd	0.22
Tata Motors Ltd	0.20
Grasim Industries Ltd	0.16
Divis Laboratories Ltd	0.14
IndusInd Bank Ltd	0.12
Bajaj Auto Ltd	0.12
TATA CONSUMER PRODUCTS LIMITED	0.12
UPL Ltd	0.12
HDFC Standard Life Insurance Company Ltd	0.10
SBI Life Insurance Company Ltd	0.09
Coal India Ltd	0.08
Bharti Airtel Limited Partly Paid Up	0.04

Equity Kotak Group	Balanced Fund
Others	19.93
Greenpanel Industries Limited	0.76
Titan Industries Ltd	0.75
P I Industries Ltd	0.75
Sun Pharmaceuticals Ltd	0.73
Interglobe Aviation Ltd	0.68
Wipro Ltd	0.65
Asian Paints Ltd	0.65
Brigade Enterprises Ltd	0.64
Hindalco Industries Ltd	0.60
Somany Ceramics Ltd	0.59
V I P Industries Ltd	0.59
Bata India Ltd	0.59
J B Chemicals & Pharmaceuticals Ltd	0.58
Housing Development Finance Corp. Ltd	0.57
Hero Honda Motors Ltd	0.55
Cummins India Ltd	0.55
United Spirits Ltd	0.55
Aditya Birla Fashion & Retail Ltd	0.53
Honeywell Automation India Ltd	0.52
ICICI Prudential IT ETF	0.50
Crompton Greaves Consumer Electricals Limited	0.50
Balrampur Chini Mills Ltd	0.48
Dixon Technologies India Ltd	0.48
United Breweries LTD	0.47
Angel Broking Ltd	0.47
Bharat Electronics Ltd	0.44
Alkem Laboratories Ltd	0.43
Dalmia Bharat Limited	0.43
Apollo Hospitals Enterprise Ltd	0.42
Godrej Consumer Products Limited	0.41
Zensar Technologies Limited	0.40
Bandhan Bank Limited	0.38
Ashok Leyland Ltd	0.36
Shree Cement Ltd	0.35
Mphasis Ltd	0.33
HCL Technologies Ltd	0.32
Vedant Fashions Ltd	0.25
Ashoka Buildcon Ltd	0.19
Krsnaa Diagnostics Ltd	0.17
Aavas Financiers Ltd	0.16
Jubilant Foodworks Ltd	0.10
Bharti Airtel Limited Partly Paid Up	0.03

Disclaimer

🔓 Market Outlook 🔓 Fund Performance 🔓 Contents 🔓 Individual Funds 🗳 Group Funds 🚮 🔇 🔪 🖂



Disclaimer :

Though document is thoroughly researched & prepared by our fund experts, Kotak Mahindra Life Insurance Company Ltd however makes no warranties, representations, promises or statements that the information contained herein is clear, correct, precise or accurate. This document has been prepared for the purpose of providing an overview of KLI funds without taking account of any particular investor's objectives, financial situation or needs. You are therefore requested not to substitute this document with any professional opinion/advice and to use your discretion basis your financial objectives.

Risk factors :

- Unit Linked Life Insurance Products are different from traditional insurance products and are subject to the risk factors.
- The premium paid in Unit Linked Life Insurance Products are subject to investment risk associated with capital markets and the NAVs of the units may go up or down based on the performance of the fund and factors influencing the capital market and insured is responsible for his/her decisions.
- Kotak Life Insurance is only the name of the Insurance Company and the specified Unit Linked funds do not in any way indicate the quality of the contract, its future prospects or returns.
- Please know the associated risks and the applicable charges from your insurance agent or the intermediary or policy document of the insurer.
- Past performance of any of the funds is not indicative of their future prospects or returns.

About Us :

Kotak Mahindra Life Insurance Company Ltd.

Kotak Mahindra Life Insurance Company Limited (Kotak Life Insurance) is a 100% owned subsidiary of Kotak Mahindra Bank (Kotak). Kotak Life Insurance provides world-class insurance products with high customer empathy. Its product suite leverages the combined prowess of protection and long term savings. Kotak Life Insurance is one of the fastest growing insurance companies in India and has covered over several million lives. For more information, please visit the company's website at https://www.kotaklife.com

Kotak Mahindra Group

Established in 1985, Kotak Mahindra Group is one of India's leading financial services conglomerate. In February 2003, Kotak Mahindra Finance Ltd. (KMFL), the Group's flagship company, received banking license from the Reserve Bank of India (RBI), becoming the first nonbanking finance company in India to convert into a bank - Kotak Mahindra Bank Ltd. The Group offers a wide range of financial services that encompass every sphere of life. From commercial banking, to stock broking, mutual funds, insurance and investment banking, the Group caters to the diverse financial needs of individuals and the corporate sector. The Group has a wide distribution network through branches and franchisees across India, and International Business Units. For more information, please visit the company's website at www.kotak.com

Trade Logo Disclaimer

Trade Logo displayed above belongs to Kotak Mahindra Bank Limited and is used by Kotak Mahindra Life Insurance Company Ltd. under license.

Kotak Mahindra Life Insurance Company Ltd; Regn. No.: 107, CIN: U66030MH2000PLC128503, Regd. Office: 2nd Floor, Plot # C- 12, G- Block, BKC, Bandra (E), Mumbai - 400 051.

Website: https://www.kotaklife.com WhatsApp: 9321003007 I Toll Free No. - 1800 209 8800